

T.E. Semester –VI

Choice Based Credit Grading Scheme with Holistic and Multidisciplinary Education (CBCGS-HME 2020) TCET Autonomy scheme with effect from 2023-24

					schem			rom 2023-24		
B.E. (Information Technology)						T.E.(SEM : VI)				
Course Name: Data Mining and Business Intelligence							Course Code: PCC-IT 601			
Т	eaching Scl	heme (Progr	am Specific	:)		I	Examina	ation Scheme (Forn	native/ Summative)	
Moo	les of Teach	ning / Learni	ng / Weight	tage		I	Modes o	f Continuous Asses	sment / Evaluation	
Hours Per Week					,	Theor		Practical/Oral	Term Work (25)	Total
						(100)	-	(25)		
Theory	Tutorial	Practical	Contact Hours	Credits	ISE	IE	ESE	PR	TW	
3	1	2	6	5	20	20	60	25	25	150
			ISE: In-S	emester E	xaminat	ion - I	Paper Du	ration – 1 Hour		
							minatio			
			ESE: End S	Semester H	Examina	tion -	Paper D	uration - 2 Hours		
	Tota	l weightage (of marks fo	r continue	ous eval	luatio	n of Ter	m work/Report: Fe	ormative (40%),	
Timely Completion of Practical (40%) and Attendance /Learning Attitude (20%).										
		•	-		. ,			C		
Prerequ	isite: Databa	ase Managem	ent System,	Advanced	l Databa	ise Ma	inageme	nt Technology.		

<u>Course Objective:</u> The course intends to deliver the fundamentals of data retrieval as an important tool for enterprise data management which makes students well versed in data retrieval algorithms, methods of evaluation and also provide knowledge on how to gather and analyze large sets of data to gain useful business understanding.

<u>Course Outcomes:</u> Upon completion of the course student will be able to:

Sr. No.	Course Outcomes	Cognitive levels of attainment as per Bloom's Taxonomy
1	Understand the basic concept of data retrieval and the business intelligence	L1, L2
2	Perform exploratory analysis of the data and prepare the data needed for data retrieval using pre preprocessing techniques	L1,L2,L3
3	Apply association mining techniques for learning and assess the outcomes	L1,L2,L3,L4,L5
4	Apply classification techniques for learning and define metrics to measure the performance	L1,L2,L3,L4,L5
5	Apply clustering techniques for learning and assess the outcomes for various cases.	L1,L2,L3,L4,L5
6	Apply BI to solve practical problems: Analyze the problem domain, use the data collected in enterprise, apply the appropriate data retrieval technique, interpret and visualize the results and provide decision support	L1,L2,L3,L4,L5,L6

Module	Topics	Hrs.	Cognitive levels of
No.			attainment as per
			Bloom's
			Taxonomy
0	Prerequisite	02	



Choice	Based	Cred	lit Gr	adir	19	Sy
	U	nder	TCET	r Au	to	non

	TCET DEPARTMENT OF INFORMATION TECHNO (Accredited by NBA for 3 years, 4 th Cycle Accreditation w.e.f. 4 th Choice Based Credit Grading System (CBCGS) Under TCET Autonomy	DLOG 1 [*] July 2	
	Knowledge of databases and data warehousing, OLAP		
1	Introduction to Data Retrieval	03	L1, L2
	What is Data Retrieval; kind of pattern to be mined; technologies used; kind of applications targeted, major issues in Data Retrieval		
2	Data Exploration and Data Preprocessing	08	L1,L2,L3
	Types of Attributes; Statistical Description of Data; Data Visualization; Measuring similarity and Dissimilarity;		
	Why Preprocessing? Data Cleaning; Data Integration; Data Reduction:		
	Attribute subset selection, Histograms, Clustering and Sampling; Data		
	Transformation & Data Discretization: Normalization, Binning, Histogram		
2	Analysis and Concept Hierarchy generation	00	
3	Frequent Pattern Mining	08	L1,L2,L3,L4,L5
	Market Based Analysis, Frequent Itemests, Closed Itemests and Association Rules; Frequent Itemest Mining Methods: The Apriori Algorithm for finding		
	Frequent Itemsets using Candidate Generation, Generating Association Rules		
	from Frequent Itemsets, A pattern growth approach for mining Frequent		
	Itemsets; Mining Frequent itemsets using vertical data formats; Which		
	patterns are interesting? Pattern evaluation methods.	00	
4	Classification	08	L1,L2,L3,L4,L5
	Basic Concepts; Classification Methods; Decision Tree Induction: Attribute Selection Measures, Tree pruning; Bayesian Classification: "Naïve Bayes"		
	Classifier; Rule based classification : using IF-THEN rule for classification;		
	Accuracy and Error measures, Precision, Recall, Holdout, Random Sampling,		
	Cross Validation.		
5	Clustering	08	L1,L2,L3,L4,L5
	Cluster Analysis : Basic Concepts; Partitioning Methods: K-Mean, K-		
	Medoids; Hierarchical Methods: Agglomerative, Divisive What are outliers? Types, Challenges; Outlier Detection Methods: Supervised,		
	Semi Supervised, Unsupervised, Statistical, Proximity based, Clustering Based.		
6	Business Intelligence	08	L1,L2,L3,L4,L5,L6
	What is BI? Business Intelligence architecture; Definition of Decision support		
	system, Development of business intelligence system		
	Data retrieval for business application like fraud detection, clickstream mining, market segmentation, retail industry, telecommunication industry, banking &		
	finance, CRM etc.		
		45	1
	Total Hours	43	

List of Experiments:

Practical No.	Type of Experiment	Experiment topic	Hrs	Cognitive levels of attainment as per Bloom's Taxonomy
1	Basic experiment	Solving exercises in Data Exploration	3	L1, L2,L3
2		Solving exercises in Data preprocessing	3	L1, L2,L3
3		Using open source tools implement Association Mining Algorithms	2	L1, L2,L3,L4,L5
4		Implementation of association mining algorithm using languages like JAVA/ python	2	L1, L2,L3,L4,L5
5	Design	Using open source tools implement Classification algorithm	2	L1,L2,L3,L4,L5
6	Experiment	Implementation of classification algorithm using languages like JAVA/ python	2	L1,L2,L3,L4,L5
7		Using open source tools implement Clustering Algorithms	2	L1,L2,L3,L4,L5
8		Implementation of Clustering Algorithms using languages like JAVA/ python	2	L1,L2,L3,L4,L5

	DEPARTM (Accredited b	TCET ENT OF INFORMATION TECHNOLOGY y NBA for 3 years, 4 th Cycle Accreditation w.e.f. 1 st July 2 Choice Based Credit Grading System (CBCGS) Under TCET Autonomy	Y (IT) 2022)	
9		Detailed case study of any one BI tool (open source tools like Tabula can be used)	2	L1,L2,L3,L4,L5
10		Case Study on Web Mining	2	L1, L2,L3
11		Business Intelligence Mini Project:	08	L1,L2,L3,L4,L5,
		A BI report must be prepared outlining the		L6
		following steps:		
		a) Problem definition, identifying which data		
		retrieval task is needed		
	Group Activity/	b) Identify and use a standard data retrieval dataset		
	Case study	available for the problem. Some links for data		
		retrieval datasets are: WEKA site, UCI Machine		
		Learning Repository, KDD site, KDD Cup etc.		
		c) Implement the data retrieval algorithm of choice		
		d) Interpret and visualize the results		
		e) Provide clearly the BI decision that is to be taken		
		as a result of mining.		
	•	Total Hours	30	

List of Tutorials:

Sr. No.	Tutorials topic	Hrs	Cognitive levels of attainment as per Bloom's Taxonomy
1	Data Exploration	1	L1, L2,L3
2	Data preprocessing	1	L1, L2,L3
3	Association Mining Algorithm-Apriori	1	L1, L2,L3,L4,L5
4	Association Mining Algorithm-FP Growth_	2	L1, L2,L3,L4,L5
5	Classification algorithm-Decision Tree	2	L1,L2,L3,L4,L5
6	Classification algorithm-Naive Bayes	1	L1,L2,L3,L4,L5
7	Clustering Algorithm-K Means	1	L1,L2,L3,L4,L5
8	Clustering Algorithm-Hierarchical clustering (Single Link)	2	L1,L2,L3,L4,L5
9	Clustering Algorithm-Hierarchical clustering (Complete Link)	2	L1,L2,L3,L4,L5
10	Clustering Algorithm-Hierarchical clustering (Average	2	L1, L2,L3, L4,L5
	Link)	15	
	Total Hours	15	

Books and References:

Sr. No.	Title	Authors	Publisher	Edition	Year
1.	Data Mining Concepts and Techniques	Jiawei Han, Micheline Kamber	Morgan Kaufmann	3 rd	2012
2.	Data Mining for Business Intelligence: Concepts, Techniques, and Applications in Microsoft Office Excel with XLMiner	G. Shmueli, N.R. Patel, P.C. Bruce	Wiley	1 st	2008
3.	Introduction to Data Mining	P. N. Tan, M. Steinbach,	Pearson	2 nd	2006
		Vipin Kumar	Education		



Online Resources:

Sr. No.	Website Name	URL	Modules covered
1.	https://data-flair.training	https://data-flair.training/blogs/data-mining-tutorial/	M1,M2
2.	https://hanj.cs.illinois.edu	https://hanj.cs.illinois.edu/bk3/bk3_slidesindex.htm	M3,M4,M5
3.	https://data-flair.training	https://data-flair.training/blogs/business-intelligence/	M6
4.	http://people.sabanciuniv.edu	http://people.sabanciuniv.edu/berrin/cs512/lectures/W EKA/WEKA%20Explorer%20Tutorial- REFERENCE.pdf	M3,M4,M5



T.E. Semester –VI

Choice Based Credit Grading Scheme with Holistic and Multidisciplinary Education (CBCGS-HME 2020)

			TCET	Autonomy	y schem	e with	effect f	rom 2023-24		
B.E. (Information Technology)						T.E.(SEM : VI)				
Course Name : Software Engineering with Project Management						Course Code: PCC- IT 602				
Т	eaching Sch	neme (Progra	m Specific)			F	xamina	tion Scheme (Form	native/ Summative)	
Mod	les of Teach	ing / Learni	ng / Weight	age		Ν	Iodes of	f Continuous Asses	sment / Evaluation	
Hours Per Week					,	Г heor (100)	/	Practical/Oral (25)	Term Work (25)	Total
Theory	Tutorial	Practical	Contact Hours	Credits	ISE	IE	ESE	OR	TW	
3		2	5	4	20	20	60	25	25	150
			ISE: In-S	emester E	xaminat	ion - F	aper Du	ration – 1 Hour		
				IE: I	nnovativ	ve Exa	minatior	1		
			ESE: End	Semester H	Examina	tion -	Paper D	uration - 2 Hours		
	Tota	l weightage	of marks fo	or continu	ous eva	luatio	ı of Ter	m work/Report: Fo	ormative (40%),	
		Timely C	ompletion o	f Practical	(40%)	and At	tendance	e /Learning Attitude	e (20%).	
		-		(@ capste	one Pr	oject	-		
		P	rerequisite:	Object Or	riented F	Paradig	ms, any	one OOP language.		

Course Objective: The course intends to deliver the fundamentals of software engineering concepts and software development life cycle. Objective of the course is to provide the understanding of software life cycle process model, agile software development. It also focuses on concepts and principles of software design testing methods and techniques, software quality assurance and configuration management, project management life cycle, project scheduling concept and risk management associated to various types of projects, project management tools & ethical guidelines of different countries for project management.

<u>Course Outcomes:</u> Upon completion of the course student will be able to:

Sr. No.	Course Outcomes	Cognitive levels of attainment as per Bloom's Taxonomy
1	Define various software application domains and remember approaches of software development & different process model used in software development along with agile software development approach.	L1, L2
2	Explain needs for software requirements specification & requirements engineering. Convert the requirements model into the design model	L1,L2,L3
3	classify different testing strategies and tactics and compare them., Understand the process of Software Configuration Management &Software Quality Assurance.	L2,L3,L4
4	Justify role of SDLC in Software Project Development and they can evaluate importance of Software Engineering in Project Life Cycle.	L1,L2,L3,
5	Generate project schedule and can construct, design and develop network diagram for different type of Projects. Organize different activities of project as per Risk impact factor.	L1,L2,L3,L4
6	Analyze different work culture , time zones , ethical guidelines of project management in different countries & Explain various Project Management Tools.	L1,L2,L3,L4,L5



tcel

TCET

Module No.	Topics	Hrs.	Cognitive levels of attainment as per Bloom's Taxonomy
0	Prerequisite Nature of Software, Software Definition, Software Characteristics,	01	
	Software Application Domains.		
1	The Software Process Generic view of Process, Prescriptive Models: Waterfall Model, Incremental-RAD Model, Evolutionary Process Model-Prototyping, Spiral	07	L1, L2
	and Concurrent Development Model, Specialized Models: Component		
2	based, Agile Methodology, Scrum and Extreme Programming Requirements Analysis & Design Engineering with Cost Estimation	09	L1,L2,L3
-	Requirement, Types of Requirements, Requirement gathering, Requirement Engineering Task, Identifying Stakeholders, Multiple viewpoints, SRS (Software Requirement Specification) Project Estimation, LOC based, FP based and Use case based estimation. Introduction of Analysis elements, Scenario based, Flow based, behavior and class based Design Concepts and Principles, Architecture Design, Component Level Design, System Level Design.		
3	IT Project Management	07	L1, L2, L3,
	Introduction, 4 P's, W5HHPrinciple, Need for Project Management, Project Life cycle and ITPM, Project Feasibility, RFP, PMBOK Knowledge areas, Business Case, Project Planning, Project Charter and Project Scope.		
4	Project Scheduling and Risk Management	08	L1, L2, L3, L4
	WBS, Developing the Project Schedule, Network Diagrams (AON, AOA), CPM and PERT, Gantt Chart, Risk Identification, Risk Projection and RMMM. Application: IT industries Case studies: Monday.com, Plan, execute, and track projects of any size The Merck Innovation Center.		
5	Software Testing & Configuration Management with Quality	07	L2,L3,L4
	Assurance Need for Testing, Testing Tactics, Testing strategies, McCall's Quality Factor, Software Configuration Management, SCM Process.		
6	Software Development and Project Management Global Level	07	L1,L2,L3,L4,L5
	Study of Different Work Culture, Time Zones, Ethical Guidelines of different countries, Project Management Tools for Heterogeneous Team.		,
	Total Hr.	45	

Mini Project Guide Lines

1. Students should take one case study as a mini project work which is to be conducted by a group of three students

2. Each group will be associated with a subject in charge/ mini project mentor. The group should meet with the concerned faculty during Laboratory hours and the progress of work discussed must be documented.

3. The students must be able to identify Object oriented Technologies, Basic expression of Classes, Attributes and operations.

4. Students must develop a Conceptual Model of the UML for above case study.

5. Students should define Classes, Relationships, Class Diagrams, Advanced Classes and Relationship, Object Diagrams for above case study.

6. Students should define Use Cases, Use case Diagrams, Activity Diagrams, Interaction Diagrams, State Chart Diagrams for above case study.

7. Students should define Components, Deployment, Collaborations, Component Diagrams, and Deployment Diagrams for above case study

8. Students should define SRS, WBS, Network Diagram, Gantt chart, and Cost Estimation Techniques

9. Demonstration it using Scrum Tool

10. Each group may present their work in various project competitions and paper presentations.

11. A detailed report is to be prepared as per guidelines given by the concerned faculty.

Books and References:

Sr. No.	Title	Authors	Publisher	Edition	Year
1.	Software Engineering : A Practitioner's Approach	Roger S Pressman	McGraw-Hill	7th Edition	2010
2.	Information Technology Project Management	Jack T. Marchewka,	Wiley India	4th Edition	2016
3.	Software Engineering	Ian Sommerville	Pearson Education	9th edition	2011

Online Resources:

Sr. No.	Website Name	URL	Modules covered
1.	https://nptel.ac.in	https://nptel.ac.in/courses/106101061/ https://nptel.ac.in/courses/106105087/	M1,M2
2.	https://nptel.ac.in	https://nptel.ac.in/courses/106108103/	M3
3.	https://www.guru99.com	https://www.guru99.com/software-configuration-management- tutorial.html	M4
4.	https://nptel.ac.in	https://nptel.ac.in/courses/110107081/	M5,M6



T.E. Semester –VI

Choice Based Credit Grading Scheme with Holistic and Multidisciplinary Education (CBCGS-HME 2020) TCET Autonomy scheme with effect from A.Y. 2022-23

		B.E. (Info		echnology)				T	.E.(SEM : VI)	
	Course Name : Automata Theo			nata Theor	y	y Course Code :PCC –I			Code :PCC –IT	603
Т	eaching Scl	neme (Prog	ram Specif	ic)		Exam	ination	Scheme (Forma	ative/ Summative	e)
Mod	es of Teacl	ning / Learı	ning / Weig	htage		Mode	s of Con	tinuous Assess	ment / Evaluatio	n
	Н	ours Per W	eek			Theory (100)	y	Practical/O ral (25)	Term Work (25)	Total
Theory	Tutorial	Practical	Contact Hours	Credits	ISE	IE	ESE	OR/PR	TW	
03	01	-	04	04	20	20	60	-	25	125
			ISE: In-Se	mester Exai	mination	- Pape	r Duratio	on – 1 Hour		
				IE: Inno	ovative F	Examin	ation			
		E	ESE: End So	emester Exa	minatio	n - Pape	er Durati	on - 2 Hours		
	Total weightage of marks for continuous evaluation of Term work/Report: Formative (40%), Timely Completion of Tutorial (40%) and Attendance /Learning Attitude (20%).									
									Techniques) and nts such as Compi	

Course Objectives:

This course aims to build concepts regarding the fundamental principles of Grammars, Automata Theory, Turing Machines, and Push down Automata, Undecidability and Intractable Problems

Course Outcomes:

Sr No	Course Outcomes	Cognitive levels of attainment as per Bloom's Taxonomy
1.	Understand & Design different types of Finite Automata and Machines as Acceptor, Verifier and Translator	L1,L2,L3,L4
2.	Understand Regular languages, Expression and Grammars and conversion from FA to RE and Vice versa	L1,L2,L3,L4
3.	Understanding and Apply Pumping Lemma concept and prove the whether language is regular or not.	L1,L2,L3,L4
4.	Understand, construct, analyze and interpret Context Free Grammar and Context Free languages and understand conversion process	L1,L2,L3,L4,L5,L6
5.	Design and Develop different types of Push down Automata as Simple Parser.	L1,L2,L3,L4,L5,L6
6.	Design different types of Turing machine as a computing machine and also understand properties of Recursive and recursively enumerable languages	L1,L2,L3,L4,L5,L6



1

Module No.	Topics	Hrs.	Cognitive levels of attainment as per Bloom's Taxonomy
1	Introduction		
	Alphabets, Strings and Languages, automata and Grammars. Finite. Automata (FA) -its behavior; DFA -Formal definition, simplified notations (state transition diagram, transition table), Language of a DFA. NFA -Formal definition, Language of an NFA. An Application: Text Search, FA with epsilon-transitions, Eliminating epsilon-transitions, NFAs into DFAs Conversion Equivalence of DFAs and NFAs. DFA Minimization. Finite automata with output(Moore and Mealy Machine), Equivalence of Moore and Mealy Machine. Applications and Limitation of FA(Traffic light control, Medical diagnosis etc)	09	L1,L2,L3,L4
2	Regular Expression & Finite Automata		
3	Regular expressions (RE) - Definition, Algebraic laws for RE, applications of Res,FA and RE, RE to FA, FA to RE,Regular grammars and FA, FA for regular grammar, Regular grammar for FA,. Equivalence between two FAs Some decision properties of Regular languages - emptiness, finiteness, membership. RegEx in Python Regular languages & Pumping Lemma	05	L1,L2,L3,L4
	Regular languages and its properties, Proving languages to be non-regular - Pumping Lemma, and its applications. Some closure properties of Regular languages - Closure under Boolean operations, reversal, homomorphism, inverse homomorphism, etc. Myhill-Nerode Theorem.	06	L1,L2,L3,L4
4	Context-free Grammar and Context Free Language Formal definition, sentential forms, leftmost and rightmost derivations, the language of a CFG. Derivation tree or Parse tree- Definition, Relationship between parse trees and derivations. Parsing and ambiguity, Application of CFGs, Ambiguity in grammars and Languages. Simplification of CFGs - Removing useless symbols, epsilon-Productions, and unit productions, Normal forms - CNF and GNF. Proving that some languages are not context free -Pumping lemma for CFLs, applications. Some closure properties of CFLs -Closure under union, concatenation, Kleene closure, substitution, Inverse homomorphism, reversal, intersection with regular set, etc. Some more decision properties of CFLs, Review of some undecidable CFL problems. Context sensitive Grammar and linear bounded Automata. Applications of CFG(Sentiment Analysis, NLP etc)	10	L1,L2,L3,L 4 L5,L6
5	Pushdown Automata & Context Free Language		
	Formal definition, behavior and graphical notation, Instantaneous descriptions (Ids), Types of PDA, Problems on PDA. Equivalence of PDAs and CFGs, CFG to PDA, PDA to CFG. Languages of DPDAs and NPDAs, Applications of PDA(Tower of Hanoi Problem, Syntax Analysis etc)	07	L1,L2,L3,L4,L 5 L6
6	Turing Machines, Undecidability and Recursively Enumerable Languages		L1,L2,L3,L4,L5, L 6

tcet	TCET	20
	Choice Based Credit Grading System (CBCGS) Under TCET Autonomy	tcet

Formal definition and behavior, Transitions (diagrams, Functions and		
Tables) Language of a TM, Design of TM as generator, decider and		
acceptor., etc. Variants of TM: Non-deterministic, Multitrack, Multitape,		
Universal TM.		
Equivalence of Single and Multi Tape TMs, Power and Limitations of		
TMs, Design of Single and Multi Tape TMs as a computer of simple		
functions: Unary, Binary (Logical and Arithmetic), String operations	08	
(Length, Concat, Match, Substring Check, etc)		
Recursive and recursively enumerable languages, Properties of recursive		
and recursively enumerable languages, The Halting problem, Case Study		
on Turing Machine		
Total Hours	45	
 Universal TM. Equivalence of Single and Multi Tape TMs, Power and Limitations of TMs, Design of Single and Multi Tape TMs as a computer of simple functions: Unary, Binary (Logical and Arithmetic), String operations (Length, Concat, Match, Substring Check, etc) Recursive and recursively enumerable languages, Properties of recursive and recursively enumerable languages, The Halting problem, Case Study on Turing Machine		

Books and References:

Sr. No	Title	Authors	Publisher	Edition	Year
1.	Introduction to languages and the Theory of Computation	J.C.Martin	Tata McGraw Hill	2nd	2009
2.	Theory of Computation A Problem Solving Approach	Kavi Mahesh	Wiley India	1st	2011
3.	Introduction to Automata Theory, Languages and Computation	John E. Hopcroft, Jeffrey D. Ullman	Pearson Education	3rd	1979
4.	Theory of Computation	Vivek Kulkarni	Oxford University	1st	2013
5.	Theory of Computer Science, Automata Languages & Computations	N. Chandrashekhar & K.L.P. Mishra	PHI publications.	3rd	2006
6.	Introductory Theory of Computer Science	Krishnamurthy E.V	East-West press	2nd	2009

List of Tutorials:

Sr. No	Tutorials topic	Hrs.	Cognitive levels of attainment as per Bloom's Taxonomy
1	Design Finite State Machine(FSM) for the given language	1	L1,L2,L3,L4
2	Construct Deterministic Finite Automata(DFA) accepting the given language	1	L1,L2,L3,L4
3	Construct a Non-Deterministic Finite Automata (NFA) for each of the given language and find equivalent DFA for given NFA.	2	L1,L2,L3,L4
4	Design Moore & Mealy machine for given language ,Convert given Moore machine into Mealy machine & Convert following Mealy machine into Moore machine	1	L1,L2,L3,L4
5	Construct a regular expression (RegEx) for given language and describe the language of the RegEx as concisely as possible. Implement in python language	1	L1,L2,L3,L4
6	Write Context Free grammar for given problem statement. Convert CFG into Chomsky Normal Form(CNF).	1	L1,L2,L3,L4

E tcet	TCET	200
	DEPARTMENT OF INFORMATION TECHNOLOGY (IT) (Accredited by NBA for 3 years, 4 th Cycle Accreditation w.e.f. 1 st July 2022)	tcet
	Choice Based Credit Grading System (CBCGS) Under TCET Autonomy	tand 2001

7	Design Push Down Automata(PDA) for the given language	2	L1,L2,L3,L4,L5
8	Convert Context Free Grammar into Push Down Automata (PDA) &	2	L1,L2,L3,L4,L5
	Vice versa.		
9	Design Turing Machines for the given languages	2	L1,L2,L3,L4,L5,L6
10	Case study on Applications of various Automata	2	L1,L2,L3,L4,L5,L6
	Total Hours	15	

Online References:

Sr. No	Website Name	URL	Modules covered
1.	https://www.tutorialspoint.com	hhttps://www.tutorialspoint.com/automata_theory/index.htm	M1 to M6
2.	https://www.javatpoint.com	https://www.javatpoint.com/automata-tutorial	M1 to M6
3.	http://www.infolab.stanford.e d u	http://www.infolab.stanford.edu/~ullman/ialc.html	M1 to M6
4.	http://www.jflap.org/	http://www.jflap.org/	M1 to M6
5.	https://nptel.ac.in	https://nptel.ac.in/courses/111103016/	M1 to M6
6.	https://www.udemy.com	https://www.udemy.com/course/theory-of-automata/	M1 to M6



DEPARTMENT OF INFORMATION TECHNOLOGY (IT

(Accredited by NBA for 3 years, 4th Cycle Accreditation w.e.f. 1st July 2022)

Choice Based Credit Grading System (CBCGS) Under TCET Autonomy

T.E. Semester –VI

TCET

Choice Based Credit Grading Scheme with Holistic and Multidisciplinary Education (CBCGS-HME 2020) TCET Autonomy scheme with effect from A.Y. 2023-24

	B.E (Information Technology)						T.E.	T.E.(SEM : VI)		
Course Name: Ethical hacking and Digital Forensics					sics Course Code : PEC- IT 6011				1	
Tea	Teaching Scheme (Program Specific)				F	Examin	ation Sch	eme (Formative/	Summative)	
Modes	of Teaching	g / Learning	g / Weightage		ľ	Modes	of Contin	uous Assessment	/ Evaluation	
Hours Per Week					Theory (100)		Practical/O ral (25)	Term Work (25)	Total	
Theory	Tutorial	Practical	Contact Hours	Credit s	ISE	IE	ESE	OR	TW	
3	-	2@	5	4	20	20	60	25	25	150
			ISE: In-Seme	ster Exan	ninatior	ı - Pape	er Duratio	on – 1 Hour	I	
				IE: Inno	vative	Examir	nation			
ESE: End Semester Examination - Paper Duration - 2 Hours The weightage of marks for continuous evaluation of Term work/Report: Formative (40%), Timely completion of practical (40%) and Attendance / Learning Attitude (20%) @ Capstone Project										
Prerequi	site: Crypto	graphy and	Security, Con	mputer No	etworks	5				

Course Objective:

The course intends to deliver the fundamentals of current cyber security issues, knowledge about ethical hacking Methodology, various tool of ethical hacking, underlying principles and techniques associated with the digital forensic practices and cybercrime, importance of evidence handling and storage for various devices, investigation of attacks and apply digital forensic knowledge to use computer forensic tools, investigate attacks and report writing.

Course Outcomes: Upon completion of the course students will be able to:

SN	Course Outcomes	Cognitive levels of attainment as per Bloom's Taxonomy
1	Define the concept of ethical hacking and its associated applications in Information Communication Technology (ICT) world.	L1, L2
2	Explore ,apply and analysis the various ethical hacking tools using kali linux	L1,L2,L3,L4
3	Underline the need of digital forensic and role of digital evidences.	L1, L2
4	Explain the methodology of incident response and various security issues in ICT world, and identify digital forensic tools for data collection.	L1, L2,L3
5	Recognize the importance of digital forensic duplication and various tools for analysis to achieve adequate perspectives of digital forensic investigation in various applications /devices like Windows/Unix system.	L1, L2, L3,L4
6	List the method to generate legal evidence and supporting investigation reports and will also be able to use various digital forensic tools.	L1, L2, L3,L4



Ice

Estd. 2001

	Under TCET Autonomy		
ailed Sylla	bus:		
Module No.	Topics	Hrs.	Cognitive levels of attainment as per Bloom's Taxonom
1	Introduction to Cyber Crime and Ethical Hacking Introduction of Cybercrime: Types of cybercrime, categories cybercrime,		
	Computers' roles in crimes, Prevention from Cybercrime, Hackers, Crackers, Phreakers. Ethical Hacking :Difference between Hacking and Ethical hacking : Steps of Ethical Hacking, Need of ethical hackers, advantage and limitation of hacking, Skill of ethical hackers	5	L1, L2
2	Ethical Hacking tools with kali Linux		
	Installation of kali linux and configuration, Information gathering tools –Nmap , Zeen Map , Stealth Scan, Searchsploit, DNS Tools, Hping3 Vulnerability Analyses Tools- Cisco Tools, Cisco Auditing Tool, BED , Website Penetration testing tool- Vega usage, ZapProxy, Database tool – Sqlmap, exploring to Sql Injection, Social engineering tool-SET, Sniffing & Spoofing	10	L1,L2,L3,L4
3	Introduction to Digital Forensics and Digital Evidences		
	Digital Forensic, Rules for Digital Forensic The Need for Digital Forensics, Types of Digital Forensics, Ethics in Digital Forensics Digital Evidences: Types and characteristics and challenges for Evidence Handling.	5	L1, L2
4	Computer Security Incident Response Methodology		
	Introduction to Computer Security Incident - Goals of Incident response, Incident Response Methodology, Formulating Response Strategy. IR Process – Initial Response, Investigation, Remediation, Tracking of Significant, Investigative Information, Reporting Pre-Incident Preparation, Incident Detection and Characterization. Live Data Collection: Live Data Collection on Microsoft Windows Systems, Live Data Collection on Unix-Based Systems	8	L1, L2,L3
5	Forensic Duplication and Disk Analysis, and Investigation Forensic Duplication: Forensic Image Formats, Duplication, Live System Duplication, Forensic Duplication tools. Disk and File System Analysis: Media Analysis Concepts, File System Abstraction Model Partitioning and Disk Layouts: Partition Identification and Recovery, Redundant Array of Inexpensive Disks Special Containers : Virtual Machine Disk Images , Forensic Containers Hashing,Carving :Foremost Forensic Imaging : Deleted Data , File Slack , dd , dcfldd , dc3dd Data Analysis: Analysis, Methodology Investigating Windows systems, Investigating UNIX systems ,Investigating Applications, Web Browsers, Email, Malware Handling: Static and Dynamic Analysis Forensic Investigation Report and Forensic Tools	8	L1, L2, L3,L4
0	Investigative Report, Guidelines for Writing a Report, sample for writing a forensic report. Computer Forensic Tools: need and types of computer forensic tools, task performed by computer forensic tools. Study of open source Tools like SFIT, Autopsy etc. to acquire, search, analyze and store digital evidence	9	L1, L2, L3.L4
	Total Hrs.	45	



Capstone Project hours:

Work to be done	Hrs.	Cognitive levels of attainment as per Bloom's Taxonomy
Identification and Study ethical hacking and forensic tools	4	L1,L2
Project Title Identification	2	L1,L2
Understand the digital evidence and note down the observations	2	L1,L2,L3
Perform duplication and acquisition using software and hardware tools of digital forensic	4	L1,L2,L3
Design and develop system for live data collection for digital forensic of identified project	6	L1,L2,L3,L5
Perform data analysis using various tools of digital forensic for identified project	4	L2,L3,L4
Design or use the tool for network forensic for identified project	4	L2,L3
Preparation forensic investigation report of your project	4	L1,L2,L3,L
Total Hours	30	

Books and References:

Sr. No.	Title	Authors	Publisher	Edition	Year
1.	Digital Forensic : The fascinating world of Digital Evidences	Nilakshi Jain, Dhananjay Kalbande	Wiley publication	1 st edition	2017
2.	Incident Response and computer forensics	Jason Luttgens, Matthew Pepe, Kevin Mandia	Tata McGraw Hill,	3rd Edition	2014
3.	Network Security Assessment	Chris McNab	O'Reily	2nd edition	2013
4.	Digital Forensics for Network, Internet, and Cloud Computing A forensic evidence guide for moving targets and data	Clint P Garrison	Syngress Publishing, Inc.	1st edition	2010
5.	Scene of the Cybercrime: Computer Forensics Handbook	Debra Littlejohn Shinder Michael Cross	Syngress Publishing	2nd edition	2008

Online References

Sr. No.	Website Name	URL	Modules Covered
1	https://www.itu.int	https://www.itu.int/en/ITU- D/Cybersecurity/Documents/Introduction%20to%20the %20Concept%20of%20IT%20Security.pdf	M1
2	https://onlinecourses.nptel.ac.in https://www.tutorialspoint.com	https://onlinecourses.nptel.ac.in/noc19_cs68/preview https://www.tutorialspoint.com/kali_linux/index.htm	M2
2	https://searchsecurity.techtarget.com	https://searchsecurity.techtarget.com/definition/incident- response	M3
3	https://www.educba.com	https://www.educba.com/32-most-important-cyber- security-tools/	M4,M5
4	https://digital-forensics.sans.org	https://digital-forensics.sans.org/blog/2010/08/25/intro- report-writing-digital-forensics/	M6



TCET DEPARTMENT OF INFORMATION TECHNOLOGY (IT (Accredited by NBA for 3 years, 4th Cycle Accreditation w.e.f. 1st July 2022)

Estd.2001

Choice Based Credit Grading System (CBCGS)

Under TCET Autonomy

T.E. Semester -VI

Choice Based Credit Grading Scheme with Holistic and Multidisciplinary Education (CBCGS-HME 2020) TCET Autonomy scheme with offect from A V 2023 24

TCET Autonomy scheme with effect from A.Y. 2023-24										
	B.E. (Information Technology)						T.E. SEM: VI			
(Course Name: Computer Graphics & Virtual Reality					Course Code: PEC-IT 6012				
Teaching Scheme (Program Specific)					Ex	aminati	ion Scheme (Formati	ive/ Summative)		
Mod	les of Teac	hing / Learı	ning / Weig	htage		Mo	odes of	Continuous Assessm	ent / Evaluation	
Hours Per Week					Г <mark>he</mark> oı (100	·	Practical/Oral (25)	Term Work (25)	Total	
Theory	Tutorial	Practical	Contact Hours	Credits	ISE	IE	ESE	OR	TW	
3	-	2@	5	4	20	20	40	25	25	150
		I	SE: In-Sem	ester Exan	ninatio	n - Pa	per Du	ration – 1 Hour		
				IE: Inno	vative	Exan	nination	l		
								aration - 2 Hours		
The we	ightage of							port: Formative (40%)), Timely comple	etion of
practical (40%) and Attendance / Learning Attitude (20%)										
	@ Capstone Project									
		ematics & an om's Taxon		ming langu	age					

Course Objectives: The course intend to deliver the fundamentals of components of graphics system and apply 3-dimensional computer graphics to convert geometrical primitives, transform shapes, develop computer games, information visualization business applications and analyze the fundamentals of animation, virtual reality.

Course Outcomes: Upon completion of the course student will be able to:

Sr. No.	Course Outcomes	RBT level
1	Understand basic concepts used in computer graphics.	L1, L2
2	Implement various algorithms to scan, convert the basic geometrical primitives, transformations, Area filling, clipping.	L1, L2, L3,L4,
3	Implement & Describe the importance of viewing and projections.	L1, L2, L3,L4
4	Define the fundamentals of animation, virtual reality and its related technologies.	L1, L2, L3,L4
5	Understand a typical graphics pipeline.	L1, L2
6	Understand & explain Modeling & programming in VR	L1, L2,L3



Ice

Estd. 2001

Module No.	Topics	Hrs.	RBT Levels
	Prerequisites	-	
	Basic mathematics & any programming language		
1	Introduction to Computer graphics and Output primitives1	8	
	Display Devices, Bitmap and Vector based graphics, Overview of Coordinate System. Scan Conversion of: point, line using Digital differential analyzer & Bresenham's algorithm, circle using midpoint approach, Curve Generation: Bezier and B-Spline curves. Introduction to fractals: generation procedure, classification, dimension and Koch Curve.		L1, L2
2	Area Filling, Transformations (2D & 3D)	8	L1, L2, L3,L4
	Area filling: Inside/Outside Test, Scan line Polygon Fill Algorithm, Boundary Fill and Flood Fill algorithm. Basic Geometrical 2D Transformations: Translation, Rotation, Scaling, Reflection, Shear, their homogeneous Matrix representation and Composite transformation.Three Dimensional transformations: Translation, Scaling, Rotations, Composite		
3	Viewing (2D and 3D) Projection and Clipping	6	L1, L2, L3,L4
	Viewing: Introduction, Viewing Pipeline, View Coordinate reference frame, Window to viewport transformation. Three-Dimensional Viewing: 3D Pipeline, Viewing transformation, Projections: Parallel (Oblique and orthographic), Perspective (one point) ,Clipping: Point clipping, Line clipping: Cohen Sutherland Algorithm, Liang Barsky algorithms, Polygon clipping: Sutherland Hodgeman polygon clipping and Weiler Atherton. Text Clipping		
	Introduction to Animation	5	L1, L2,L3,L4
4	Animation: Key Frame Animation, Animation Sequence, Motion Control Methods, Morphing, Warping- Mesh Warping.		
5	Introduction to Virtual Reality	8	
	Virtual Reality: Basic Concepts, Overview and perspective on virtual reality, Human sensation and perception. Classical Components of VR System, Types of VR Systems, Three-Dimensional Position Trackers, Navigation and Manipulation Interfaces, Gesture Interfaces, Input Devices, Graphical Display, Sound displays, and Haptic Feedback. Graphical Rendering Pipeline, Haptic Rendering Pipeline, Open GL rendering pipeline.		L1, L2
	VR Modeling and Programming	8	
6	 Geometric Modeling: Virtual Object Shape, Object Visual Appearance. Kinematics Modeling: Object Position, Transformation Invariants, Object Hierarchies, Physical Modeling: Collision Detection, Surface Deformation, Force Computation. Behavior Modeling: Programming through VRML/X3D: Defining and Using Nodes and Shapes, VRML Browsers, Java 3D, OpenCV 		L1, L2,L3
	and comp rouges and shapes, right browsers, sava 5D, opene v		1
	for augmented reality		



TCET

DEPARTMENT OF INFORMATION TECHNOLOGY (IT) (Accredited by NBA for 3 years, 4th Cycle Accreditation w.e.f. 1st July 2022) Choice Based Credit Grading System (CBCGS) Under TCET Autonomy

Ice

Estd.2001

Capstone Project:

Work to be done	Hrs.	Cognitive levels of attainment as per Bloom's Taxonomy
Identification and Study of computer graphics commands & loading graphics driver on system, implementation of viewing and clipping.	4	L1,L2,L3
Project Title Identification	2	L1,L2,L3
Modelling or prototype design	2	L1,L2,L3
Graphics Design	8	L1,L2,L3,L4,L5
Implementation	8	L1,L2,L3,L4,L5
Testing of Mini Project	2	L1,L2,L3,L4,L5
Preparation of Report	4	L1,L2,L3,L4,L5
Total Hours	30	

Books and References:

Sr. No.	Title	Authors	Publisher	Edition	Year
1	Computer Graphics	Donald Hearn and M. Pauline Baker	Pearson Education.	Second	2008
2	Computer Graphics with Virtual Reality	R. K Maurya	Wiley India	First	2009
3	Virtual Reality Technology	Grigore Burdea, Philippe Coiffet	Wiley	Second	2005
4	Computer Graphics	Steven Harrington	McGraw Hill	First	2007
5	Procedural Elements of Computer Graphics	Rogers	Tata McGraw Hill	First	2001
6	Virtual Reality Systems	Vince	Pearson Education	First	2007
7	Computer Graphics using Open GL	F.S. Hill, Stephen M. Kelley	Prentice Hall	First	2007
8	Learning OpenCV 3 Application Development	Samyak Datta	Packt	First	2016



Ice

Estd.2001

Sr. No.	Website Name	URL	Modules Covered
1	https://www.tutorials point.com/computer_ graphics/	http://ecomputernotes.com/computer-graphics/basic-of- computer-graphics/introduction-to-computer-graphics, https://www.tutorialspoint.com/computer_graphics/computer_gr aphics_basics.htm, https://www.tutorialspoint.com/computer_graphics/line_generati on_algorithm.htm, https://www.tutorialspoint.com/computer_graphics/circle_genera tion_algorithm.htm, https://www.tutorialspoint.com/computer_graphics/computer_gr aphics_curves.htm	M1
2	https://www.tutorials point.com/computer_ graphics/	https://www.tutorialspoint.com/computer_graphics/2d_transform ation.htm, https://www.tutorialspoint.com/computer_graphics/3d_transform ation.htm	M2
3	https://www.tutorials point.com/computer_ graphics/	https://www.tutorialspoint.com/computer_graphics/viewing_and _clipping.htm	M3
4	https://www.tutorials point.com/computer_ graphics/	https://www.tutorialspoint.com/computer_graphics/computer_ani mation.htm	M4
5	https://www.marxentl abs.com/what-is- virtual-reality/, https://www.vrs.org.u k/virtual-reality- applications/	https://www.marxentlabs.com/what-is-virtual-reality/, https://www.vrs.org.uk/virtual-reality-applications/, http://www.iamwire.com/2017/10/19-ways-on-how-to-get-the- most-from-virtual-reality/167724, https://www.realitytechnologies.com/virtual-reality/	M5
6	https://www.explaint hatstuff.com/virtualre ality.html	https://www.explainthatstuff.com/virtualreality.html http://what-when-how.com/Tutorial/topic-8032kh/Interactive- Web-Based-Virtual-Reality-with-Java-3D-22.html, https://www.whoishostingthis.com/resources/vrml/	M6



TCET DEPARTMENT OF INFORMATION TECHNOLOGY (IT)

(Accredited by NBA for 3 years, 4th Cycle Accreditation w.e.f. 1st July 2022) Choice Based Credit Grading System (CBCGS) Under TCET Autonomy

T.E. Semester –VI

Estd 2001

Choice Based Credit Grading Scheme with Holistic and Multidisciplinary Education (CBCGS-HME 2020) TCET Autonomy scheme with effect from 2023-24

B.F	B.E. (Information Technology)						T.E. (SEM: VI)			
Co	Course Name: Advanced Data Structures & Analysis of Algorithms					Course	Code: PEC-IT	6013		
			Conta	act Hours	Per We	ek : 3		С	redits : 4	
	Teaching	Scheme (Pr	ogram Sp	ecific)		E	xaminati	on Scheme (Form	ative/ Summativ	ve)
Мо	des of Tea	ching / Lear	ning / We	ightage		Μ	lodes of (Continuous Assess	sment / Evaluati	on
Hours Per Week					Theory (100)		Practical/Oral (25)	Term Work (25)	Total	
Theory	Tutorial	Practical	Contact Hours	Credits	ISE	IE	ESE	Oral	TW	
3	-	2@	5	4	20	20	60	25	25	150
			ISE: In-S	lemester E	xaminati	on - Paper	r Duratio	n – 1 Hour		
IE: Innovative Examination										
The w	ESE: End Semester Examination ESE: End Semester Examination - Paper Duration - 2 Hours The weightage of marks for continuous evaluation of Term work/Report: Formative (40%), Timely completion of practical (40%) and Attendance / Learning Attitude (20%)									

Prerequisite: Data Structure and Algorithms **RBT**: Revised Bloom's Taxonomy

Course Objective: The course intends to apply the concepts of Advanced Data Structures and analysis of algorithms

<u>Course Outcomes:</u> Upon completion of the course students will be able to:

Sr. No.	Course Outcomes	Cognitive levels of attainment as per Bloom's Taxonomy
1	Understand the concepts of advanced Data Structure and methods to solve recurrence problem.	L1,L2,L3,L4,L5,L6
2	Choose appropriate advanced data structure for given problem and Calculate its complexity.	L1,L2,L3
3	Analyze the greedy programming technique to solve the problems	L1,L2,L3,L4
4	Evaluate & analyse the back tracking algorithm and understand maximum flow networks.	L1,L2,L3,L4
5	Analyze the dynamic programming technique to solve the problems	L1,L2,L3,L4
6	Select a proper pattern matching algorithm for given problem	L1,L2,L3,L4,L5,L6



Ice

Estd. 2001

Module No.	Topics	Hrs.	RBT Levels	
	Prerequisites Knowledge Any Programming Language, Data structures and Analysis	-		
	Introduction to Advanced Data Structures			
1	Introduction/Fundamentals of the analysis of Algorithms, Asymptotic Notations. Recurrences: The substitution method, Recursive tree method, Masters method.	6	L1, L2, L3,L4,L5,L6	
	Tree Data Structures			
2	Introduction. AVL tree, Huffman algorithm, B/B+ tree, 2-3 tree operations, Red-Black Trees, tries, Heap operations, time complexity analysis of all problems.	8	L1,L2,L3	
	Greedy algorithms			
3	Introduction. Fractional Knapsack problem, Job sequencing with deadlines, Optimal storage on tapes, Optimal merge pattern, Container loading problem. Analysis of All problems	8	L1,L2,L3,L4	
	Backtracking and Maximum flow			
4	Backtracking: General method, applications-n-queen problem, sum of subsets problem, graph coloring, Hamiltonian cycles Introduction to flow networks, Augmenting Paths Residual Network, the ford Fulkerson method.	9	L1,L2,L3,L4	
	Dynamic Programming			
5	Introduction Dynamic programming. Single source shortest path- Bellman Ford Algorithm, All pair shortest path- Floyd Warshall Algorithm, 0/1 knapsack, Travelling salesman problem, Analysis of All problems	9	L1,L2,L3,L4	
	String Matching Algorithms			
6	Introduction. The naïve string matching algorithm, Rabin Karp algorithm, Knuth-Morris-Pratt algorithm (KMP), Longest common subsequence(LCS), Analysis of All problems	5	L1,L2,L3,L4,L5,L6	
	Total Hrs.	45		



ce

Estd. 2001

Capstone Project Hours Distribution:

Sr. No.	Work to be done	No. of Hours	Cognitive levels of attainment as per Bloom's Taxonomy	Program Outcome	PEO Achieved
1	Study Research papers, articles- Mini project titleidentification	4	L1,L2	1,2,3,6,7,8	1,2
2	Project Title finalization and development of Modules	2	L1,L2	1,2,3,6,7,8	1,2
3	Design methodology and tools for implementation	4	L1,L2	1,2,3,6,7,9,12	1,2
4	Implementation of Modules phase 1	4	L1,L2,L3	1,2,3,6,7,9,12	1,2
5	Result Phase I	2	L1,L2,L3,L4	1,2,3,5,6,7,8,9,11,12	1,2
6	Implementation of Modules Phase 2	4	L1,L2,L3	1,2,3,6,7,9,12	1,2
7	Result Phase II	2	L1,L2,L3,L4	1,2,3,5,6,7,8,9,11	1,2
8	Testing	2	L1,L2,L3,L4	1,2,3,5,6,7,8,9,11	1,2
9	Result validation	2	L1,L2,L3,L4,L5	1,2,3,5,6,7,8,9,11,12	1,2,3
10	Report Writing	4	L1,L2	1,2, 6,7,9,10 12	1,2,3
	Total Hours	30			

Books and References:

Sr.	Title	Authors	Publisher	Edition	Year
No					
1	Introduction to	Cormen, Leiserson,	PHI	3rd Edition	2011
	ALGORITHMS	Rivest, Stein			
2	Algorithms:	Harsh Bhasin	Oxford	3rd Edition	2016
	Design and		Publication		
	Analysis				
3	Fundamentals of	Horowitz, Sahani,	Universities	2nd	2005
	Computer Algorithms	Rajsekaran	Press		
4	C and Data	Deshpande, Kakde	Dream Tech	3rd	2017
	structures	_			
5	Data Structures and	Goodritch, Tamassia, Mount	Wiley	1st	2011
	Algorithmsin C++				



Ice

Estd. 2001

Online Resources:

S. No.	Website Name	URL	Modules Covered
1.	NPTEL	https://archive.nptel.ac.in/courses/106/102/106102064/	M1
2.	NPTEL	https://archive.nptel.ac.in/courses/106/102/106102064/3	M2
3.	NPTEL	https://onlinecourses.nptel.ac.in/noc23_cs63/preview	M3
4.	NPTEL	https://archive.nptel.ac.in/courses/106/106/106106127/5	M4
5.	NPTEL	https://archive.nptel.ac.in/courses/106/106/106106127/4	M5
6.	NPTEL	https://archive.nptel.ac.in/courses/106/106/106106127/	M6



T.E. Semester –VI

Choice Based Credit Grading Scheme with Holistic and Multidisciplinary Education (CBCGS-HME 2020) TCET Autonomy scheme with effect from A.Y. 2023-24

	B.E. (Information Technology)						T.E. (SEM: VI)			
Course	Name: In	ternet of E	verything					Course Code: P	EC-IT-6014	
Teachi	ng Scheme	(Program	Specific)		Exa	mina	ation (Scheme (Formativ	ve/ Summative)	
Modes	of Teachir	ng / Learni	ng / Weigh	tage	Mo	des o	f Con	tinuous Assessme	nt / Evaluation	
Hours Per Week				The (10	eory 0)		Practical/Oral (25)	Term Work (25)	Total	
Theory	Tutorial	Practical	Contact Hours	Credits	IS E	IE	ES E	OR	TW	
3	-	2@	5	4	20	20	60	25	25	150
		Timely C	ESE: Ea of marks f ompletion	IE: nd Semester or continu of Practica	: Innov r Exan 10US 6 al (409	vative ninatio e valu %) an	Exami on - Pa ation d Atte	er Duration – 1 Hour ination uper Duration - 2 Hou of Term work/Re endance /Learning uducted in the form	nrs port: Formative Attitude (20%).	. ,.
Prereq	uisite: IOT	Lab, Senso	or Lab, Wir	eless Netw	vork				-	

<u>Course Objective</u>: The course intends to deliver the fundamentals of IOT concepts used for smart city development, IoT technologies, applications, protocols, and analytics of data in IOT. Also make real life application with the help of different design platforms used for an embedded systems application like Arduino and raspberry-pi.

<u>Course Outcomes:</u> Upon completion of the course student will be able to:

S.No.	Course Outcomes	Cognitive levels of attainment as per Bloom's Taxonomy
1	Apply the concepts of MPMC & IOT	L1, L2,L3
2	Identify & Understand the IOE Enabling technology & RFID Technology	L1, L2,L3
3	Apply Knowledge on RFID Case Study & different applications	L1, L2,L3
4	Analysis and evaluate protocols used in IOT	L1, L2,L3,L4
5	Design and develop smart city in IOT	L1, L2,L3,L4, L5,L6
6	Analysis and evaluate the data received through sensors in IOT	L1, L2,L3,L4,L5





e No.Introduction to Arduino, Raspberry Pi. Basics of Arduino programming. Extended Arduino libraries. Sensor Xypes and Interfacing: Temperature, Pressure, Humidity sensor & Sensor Types and Interfacing: Temperature, Pressure, Humidity sensor & Sensor fanly.0L1.1.21Introduction to IOT, History of IOT, Objects/things in the IOT, Identifier in IOT, Fnabling Technologies in IOT: Identification Technology, Sensing and actuating. Other technologies in IOT: Identification Technology, Sensing and actuating. Other technologies, Connected object's communication, about the Internet in IOT.06L1, L2, L32Introduction to RFID, IOT & RFID Technology. System: RFID Tag, Types of Tags, RFID Readers. Principal of RFID, RFID middleware, Issues.06L1, L2, L3.43RFID Applications: logistics and supply chain, production, monitoring and maintenance, product safety, quality and information, access control and tracking and tracing of individuals, payment, Ioyaly, household etc., Challenges of RFID Technology, Hardware, Hardware issues, protocols pure protocols, Respondends, Stoted alogorithms, bitwise scinsor Network, Components of WSN, Types of Wireless Sensor Network Node: Connecting Nodes, Networking Nodes, Architecture of WSN, Securing Connection, Networking Nodes, Architecture of WSN, Securing Connection, Simulation setup, performance esults. Identifications, Ioyal, Sungagement, Iocalization, mobility management, Iocalization, mobility management, etchology considerations, Performance evaluation setup, performance results. Identification of IOT (Data formats, IPv6, identifiers and locaters, tag etc.)01L1, L2, L3, L4, L56Totok toro, Apache, Haadoop, Using Hadoop MapReduce for Batch Data Analysis, Using Apache Storm for Real-time Data Analysis, Agr		Under TCET Autonomy		Estd.2001	
Introduction to Arduino, Raspberry Pi. Basics of Arduino programming, Extended Arduino libraries. Sensors, Sensor Types and Interfacing: Temperature, Pressure, Humidity sensors & Sensor Types and Interfacing: Temperature, Pressure, Humidity sensors & Sensor Tamily. 11.1.2 Introduction to IOT, History of IOT, Objects/things in the IOT, Identifier in IOT, Enabling Technologies, Connected object's communication, about the Internet in IOT. 06 L1, L2, L3 Introduction to RFID, IOT & RFID Technology, Components of RFID System: RFID Tag, Types of Tags, RFID Readers. Principal of RFID, RFID middleware, Issues. 06 L1, L2, L3 RFID Applications: logistics and supply chain, production, monitoring and maintenance, product safety, quality and information, access control and tracking and tracing of individuals, payment, loyalty, household etc., Challenges of RFID Technology, Hardware, Hardware issues, protocols: pure aloha, slotted aloha, frame slotted aloha, tree protocols, tree splitting algorithms, binary search algorithms, bitwise arbitration protocols. Main query tree protocols. 09 L1, L2, L3, L4 4 Wireless Sensor Networks 09 L1, L2, L3, L4, L5 5 Mobility and Settings 08 L1, L2, L3, L4, L5 6 Tools of WSN. Securing Communication, standards and Fora. Networking and Internet - IP Addressing, Protocols - MQTT, CoAP, REST Transferring data. WSN Protocols. 08 L1, L2, L3, L4, L5 6 Tools & Application of IOT (Data formats, IPv6, identifiers and locaters, tag etc.) 07 L1, L2, L3, L4, L5<	No.	Topics	Hrs.	attainment as per Bloom's Taxonom	
Introduction to IOT, History of IOT, Objects/things in the IOT, Identifier in IOT, Enabling Technologies in IOT: Identification Technology, Sensing and actuating, Other technologies, Connected object's communication, about the Internet in IOT.Of2Introduction to RFID, IOT & RFID Technology System: RFID Tag, Types of Tags, RFID Readers. Principal of RFID, RFID middleware, Issues.OfL1,L2,L33RFID Applications: logistics and supply chain, production, monitoring and maintenance, product safety, quality and information, access control and tracking and tracing of individuals, payment, loyalty, household etc.,Challenges of RFID Technology, Hardware, Hardware, issues, Protocols: pure aloha, slotted aloha, frame slotted aloha, tree protocols, tree splitting algorithms, binary search algorithms, bitwise arbitration protocols. Main query tree protocols.O9L1, L2, L3, L44Wireless Sensor Network Components of WSN, Types of Wireless Sensor Network, Components of WSN, Types of Wireless Sensor Network, Node: Connecting Nodes, Networking Nodes. Architecture of WSN, Securing Communication, simulation setup, performance results. Identification of IOT (Data formats, IPv6, identifiers and locaters, tag etc.)07L1, L2, L3, L4, L56Tools & Application for IOE Introduction, Apache, Hadoop, Using Hadoop MapReduce for Batch Data Analysis, Using Apache Storm for Real-time Data Analysis, Agriculture & Health Monitoring Case Study. Tools for IOT: Chef, Chef Case studies, Puppet, Puppet Case Study07L1, L2, L3, L4, L5	0	Introduction to Arduino, Raspberry Pi. Basics of Arduino programming, Extended Arduino libraries. Sensors, Sensor Types and Interfacing:		L1,L2	
1 IOT, Enabling Technologies in IOT: Identification Technology, Sensing and actuating, Other technologies, Connected object's communication, about the Internet in IOT. 06 L1,L2,L3 2 Introduction to RFID, IOT & RFID Technology, Components of RFID System: RFID Tag, Types of Tags, RFID Readers. Principal of RFID, RFID middleware, Issues. 06 L1,L2,L3 3 RFID Applications: logistics and supply chain, production, monitoring and maintenance, product safety, quality and information, access control and tracking and tracing of individuals, payment, loyalty, household etc.,Challenges algorithms, bitwise arbitration protocols. Weil protocols: pure aloha, slotted aloha, frame slotted aloha, tree protocols, tree splitting algorithms, binary search algorithms, bitwise arbitration protocols. Main query tree protocols. 09 L1, L2, L3, L4 4 Wireless Sensor Network Components of WSN, Types of Wireless Sensor Network, Components of WSN, Types of Wireless Sensor Network, Node: Connecting Nodes, Networking Nodes. Architecture of WSN, Securing Communication, standards and Fora. Networking and Internet - IP Addressing, Protocols - MQTT, CoAP, REST Transferring data. WSN Protocols. 08 L1, L2, L3, L4, L5 5 Mobility and Settings 08 L1, L2, L3, L4, L5 6 Tools & Application of IOT (Data formats, IPv6, identifiers and locaters, tag etc.) 11, L2, L3, L4, L5 6 Tools & Application for IOE 07 L1, L2, L3, L4, L5 7 Tools & Application for Real-time Data Analysis, Agriculture		Introduction	06	L1, L2,L3	
2 Introduction to RFID, IOT & RFID Technology, Components of RFID System: RFID Tag, Types of Tags, RFID Readers. Principal of RFID, RFID middleware, Issues. 09 L1, L2, L3, L4 RFID Applications: logistics and supply chain, production, monitoring and maintenance, product safety, quality and information, access control and tracking and tracing of individuals, payment, loyalty, household etc., Challenges of RFID Technology, Hardware, Hardware issues, protocols: pure aloha, slotted aloh, frame slotted aloha, tree protocols. Main query tree protocols. 09 L1, L2, L3, L4 4 Wireless Sensor Networks 09 L1, L2, L3, L4, L5 Introduction to wireless sensor Network, introduction to wireless sensor Network, Components of WSN, Types of Wireless Sensor Network Node: Connecting Nodes, Networking Nodes. Architecture of WSN, Securing Communication, Standards and Fora. Networking and Internet - IP Addressing, Protocols - MQTT, CoAP, REST Transferring data. WSN Protocols. 08 L1, L2, L3, L4, L5 5 Mobility and Settings 08 L1, L2, L3, L4, L5 6 Tools & Application for IOE 07 L1, L2, L3, L4, L5 6 Tools & Application for Real-time Data Analysis, Agriculture & Health Monitoring Case Study. Tools for IOT: Chef, Chef Case studies, Puppet, Puppet Case Study 07 L1, L2, L3, L4, L5	1	IOT, Enabling Technologies in IOT: Identification Technology, Sensing and actuating, Other technologies, Connected object's communication, about			
2 Introduction to RFID, IOT & RFID Technology, Components of RFID System: RFID Tag, Types of Tags, RFID Readers. Principal of RFID, RFID middleware, Issues. 09 L1, L2, L3, L4 3 RFID Application and Challenges of RFID Technology, Hardware, Issues, protocols: pure aloha, slotted aloha, frame slotted aloha, tree protocols, tree splitting algorithms, binary search algorithms, bitwise arbitration protocols. Main query tree protocols. 09 L1, L2, L3, L4 4 Wireless Sensor Networks Mireless Sensor Networks 09 L1, L2, L3, L4, L5 5 Mobility and Settings Introduction, localization, mobility management, localization and handover management, technology considerations, performance evaluation, simulation setup, performance results. Identification of IOT (Data formats, IPv6, identifiers and locaters, tag etc.) 08 L1, L2, L3, L4, L1, L2, L3, L4, L5 6 Tools & Application for IOE Health Monitoring Case Study. Tools for IOT: Chef, Chef Case studies, Puppet, Puppet Case Study 07 L1, L2, L3, L4, L5		RFID Technology	06	L1,L2,L3	
<th colsponding="" interventio<="" intervention="" of="" td="" the=""><td>2</td><td>Introduction to RFID, IOT & RFID Technology, Components of RFID System: RFID Tag, Types of Tags, RFID Readers. Principal of RFID, RFID</td><td></td><td></td></th>	<td>2</td> <td>Introduction to RFID, IOT & RFID Technology, Components of RFID System: RFID Tag, Types of Tags, RFID Readers. Principal of RFID, RFID</td> <td></td> <td></td>	2	Introduction to RFID, IOT & RFID Technology, Components of RFID System: RFID Tag, Types of Tags, RFID Readers. Principal of RFID, RFID		
RFID Applications: logistics and supply chain, production, monitoring and maintenance, product safety, quality and information, access control and tracking and tracing of individuals, payment, loyalty, household etc., Challenges of RFID Technology, Hardware, Hardware issues, protocols: pure aloha, slotted aloha, frame slotted aloha, tree protocols. Main query tree protocols.09L1, L2, L3, L4,L54Wireless Sensor Networks09L1, L2, L3, L4,L54Mireless Sensor Network, Components of WSN, Types of Wireless Sensor Network Node: Connecting Nodes, Architecture of WSN, Securing Communication, Standards and Fora. Networking and Internet - IP Addressing, Protocols - MQTT, CoAP, REST Transferring data. WSN Protocols.08L1, L2, L3, L4, L55Mobility and Settings Introduction, localization, mobility management, localization and handover 		RFID Application and Challenges	09	L1, L2, L3,L4	
4 Wireless Sensor Networks 09 L1, L2, L3, L4, L5 Introduction to wireless sensor Network, Components of WSN, Types of Wireless Sensor Network Node: Connecting Nodes, Networking Nodes. Architecture of WSN, Securing Communication, Standards and Fora. Networking and Internet - IP Addressing, Protocols - MQTT, CoAP, REST Transferring data. WSN Protocols. 08 L1, L2, L3, L4, L5 5 Mobility and Settings 08 L1, L2, L3, L4, L5 6 Tools & Application, mobility management, localization and handover management, technology considerations, performance evaluation, simulation setup, performance results. Identification of IOT (Data formats, IPv6, identifiers and locaters, tag etc.) 07 L1, L2, L3, L4, L5 6 Tools & Application for IOE 07 L1, L2, L3, L4, L5 1 Introduction, Apache, Hadoop, Using Hadoop MapReduce for Batch Data Analysis, Using Apache Storm for Real-time Data Analysis, Agriculture & Health Monitoring Case Study. Tools for IOT: Chef, Chef Case studies, Puppet, Puppet Case Study 07 L1, L2, L3, L4, L5	3	maintenance, product safety, quality and information, access control and tracking and tracing of individuals, payment, loyalty, household etc., Challenges of RFID Technology, Hardware, Hardware issues, protocols: pure aloha, slotted aloha, frame slotted aloha, tree protocols, tree splitting algorithms, binary search algorithms, bitwise arbitration protocols. Main query			
6 Tools & Application for IOE 07 L1, L2, L3, L4, L5 6 Tools & Application for Real-time Data Analysis, Agriculture & Health Monitoring Case Study. 07 L1, L2, L3, L4, L5	4		09		
6 Tools & Application for IOE 07 L1, L2, L3, L4, L5 Introduction, Apache, Hadoop, Using Hadoop MapReduce for Batch Data Analysis, Using Apache Storm for Real-time Data Analysis, Agriculture & Health Monitoring Case Study. Tools for IOT: Chef, Chef Case studies, Puppet, Puppet Case Study 07 L1, L2, L3, L4, L5		Wireless Sensor Network Node: Connecting Nodes, Networking Nodes. Architecture of WSN, Securing Communication, Standards and Fora. Networking and Internet - IP Addressing, Protocols - MQTT, CoAP, REST		L4,L5	
6 Tools & Application for IOE 07 L1, L2, L3, L4, L5 6 Tools of IOT: Chef, Chef Case studies, Puppet, Puppet Case Study 07 L1, L2, L3, L4, L5	5	Mobility and Settings	08	L1, L2, L3, L4,	
Introduction, Apache, Hadoop, Using Hadoop MapReduce for Batch Data Analysis, Using Apache Storm for Real-time Data Analysis, Agriculture & Health Monitoring Case Study.L5Tools for IOT: Chef, Chef Case studies, Puppet, Puppet Case Study100		Introduction, localization, mobility management, localization and handover management, technology considerations, performance evaluation, simulation setup, performance results. Identification of IOT (Data formats, IPv6,		L5	
Introduction, Apache, Hadoop, Using Hadoop MapReduce for Batch DataL5Analysis, Using Apache Storm for Real-time Data Analysis, Agriculture & Health Monitoring Case Study. Tools for IOT: Chef, Chef Case studies, Puppet, Puppet Case StudyL5	б	Tools & Application for IOE	07	L1, L2, L3, L4,	
Total Hrs 45		Introduction, Apache, Hadoop, Using Hadoop MapReduce for Batch Data Analysis, Using Apache Storm for Real-time Data Analysis, Agriculture & Health Monitoring Case Study.		L5	
		Total Hrs	45	-	

Capstone Project:

Work to be done	Hrs.	Cognitive levels of attainment as per Bloom's Taxonomy
Survey for different IoT application using Raspberry pi/Arduino etc	2	L1,L2,L3
IoE Project Title Identification	2	L1,L2,L3
Identify the Hardware and software requirement for their mini project	4	L1,L2,L3



9

ice

Estd. 2001

R

problem statement.		
Prototype/Design your own circuit board using Raspberry	4	L1,L2,L3
pi/Arduino/sensors/RFID		
Working Implementation and do coding to for input devices on board.	6	L1,L2,L3,L4
Create and interface using Web to publish or remotely access the data on	4	L1,L2,L3,L4
Internet.		
Present work in various project competitions / paper presentations etc	4	L1,L2,L3,L4,L5
Testing of Mini Project/case Study	2	L1,L2,L3,L4,L5
Reports Design & Preparation	2	L1,L2,L3,L4,L5
Total Hours	30	

Books and References:

Sr. No.	Title	Authors	Publisher	Edition	Year
1.	Internet of Things connecting objects to the web	Hakima Chaouchi	Wiley	1st	2010
2.	Internet of Things (A Hands-on Approach)	Arshdeep Bhaga and Vijay Madisetti.			2014
3.	The Internet of Things	Samuel Greengard	MIT Press	2nd	2015
4.	RFID and the Internet of Things	Herve chabanne	Wiley	1st	2013
5.	Fundamentals of Sensor Network Programming: Applications and Technology	S. Sitharama Iyengar, Nandan Parameshwaran, Vir V. Phoha, N. Balakrishnan, Chuka D. Okoye	John Wiley & Sons	1st	2010
6.	Building the internet of things with ipv6 and mipv6, The Evolving World of M2M Communications	Daniel Minoli	John Wiley & Sons	1st	2013
7.	6LoWPAN: The Wireless Embedded Internet	Zach Shelby, Carsten Bormann	Wiley	1st	2009
8.	Interconnecting Smart Objects with IP: The Next Internet	Jean-Philippe Vasseur, Adam Dunkels, Morgan Kuffmann	Elsevier	1st	2010
9.	Designing the Internet of Things	Adrian McEwen (Author), Hakim Cassimally	John Wiley & Sons	1st	2013
10.	Internet of Things: Converging Technologies for Smart Environments and Integrated Ecosystems	Dr. Ovidiu Vermesan, Dr. Peter Friess	River Publishers	1st	2013
11.	Internet of Things (A Hands-on- Approach)	Vijay Madisetti , Arshdeep Bahga	John Wiley & Sons	1st	2014
12	ARM System on chip Architecture	Steve Furber	Pearson	2nd	2012
13	Getting Started with Arduino: The Open Source Electronics Prototyping	Massimo Banzi	O'Reilly Media	-	-



	Platform (Make)]
14	RaspberryPiCookbok	SimonMonk	O'Reilly Media	-	-	ļ

Online Recourses:

S. No.	Website Name	URL	Modules covered
1.	https://www.nptel.ac.in	https://nptel.ac.in/courses/106105166/	M1,M2,M3, M4,M5,M6
2.	https://www.tutorialspoint.com	https://www.tutorialspoint.com/internet_of_things/inter net_of_things_pdf	M1,M2,M3, M6
4	http://www.infocobuild.com	http://www.infocobuild.com/education/audio-video- courses/electronics/MicroprocessorsMicrocontrollers- IIT-Kharagpur/lecture-34.html	M5, M6
3.	http://www.listingtec.com	http://www.listingtec.com/nptel-iot-assignment-8-	M1,M4,M5, M6
		answers-introduction-to-internet-of-things/	



T.E. Semester –VI

ce

TCET

Choice Based Credit Grading Scheme with Holistic and Multidisciplinary Education (CBCGS-HME 2020) TCET Autonomy scheme with effect from A.Y. 2023-24

	B.E. (Information Technology)							T.E	C. (SEM: VI)	
	Course Name: Mobile Application Deve				opmen	ıt		Course Code: PEC- IT 6015		
Teaching Scheme (Program Specific)				c)		Ex	aminati	on Scheme (Forma	tive/ Summative)	1
Μ	odes of Te	aching / Lea	rning / Weigh	tage		Μ	odes of (Continuous Assessn	nent / Evaluation	
Hours Per Week					Theor (100	•	Practical/Oral (25)	Term Work (25)	Total	
Theor y	Tutoria l	Practical	Contact Hours	Credits	IS E	IE	ESE	OR	TW	
3	-	2@	5	4	20	20	60	25	25	150
			ISE: In-Set	mester Exa	minatio	on - Pap	per Durat	ion – 1 Hour		
				IE: Inn	ovativ	e Exam	ination			
			ESE: End Se	emester Exa	aminat	ion - Pa	aper Dura	tion - 2 Hours		
	Total weightage of marks for continuous evaluation of Term work/Report: Formative (40%),									
		Mini P	roject and prese	,	,			earning Attitude (20	1%).	
				@	Capsto	ne Proj	ect			
			Prerequisit	t e: JAVA P	rogran	nming,	Internet I	Programming		

<u>Course Objective:</u> The course intends to deliver the fundamental knowledge of Android platform and its architecture, apply and create Android UI designing, broadcast receivers, Internet services, SQLite Database, integrate multimedia, camera, Location based services and know about Mobile security issues.

<u>Course Outcomes:</u> Upon completion of the course student will be able to:

S. No	Course Outcomes	Cognitive levels of attainment as per bloom's Taxonomy
1	Describe Android platform, Architecture and features.	L1, L2, L3, L4
2	Design User Interface and develop activity for Android App.	L1, L2, L3, L4, L6
3	Use Intent, Broadcast receivers and Internet services in Android App.	L1, L2, L3, L4, L6
4	Design and implement Database Application and Content providers.	L1, L2, L3, L4, L6
5	Use multimedia, camera and Location based services in Android App.	L1, L2, L3, L4, L6
6	Discuss various security issues in Android platform	L1, L2, L3, L6

Module No.	Topics	Hrs ·	Cognitive levels of attainment as per Bloom's
			Taxonomy
1	Introduction to Android and Architecture of Android	07	L1, L2, L3, L4

ENGINEERS	

TCET DEPARTMENT OF INFORMATION TECHNOLOGY (IT

(Accredited by NBA for 3 years, 4th Cycle Accreditation w.e.f. 1th July 2022)

Choice Based Credit Grading System (CBCGS)

2.9	Under TCET Autonomy		Estd. 2001
	Introduction of Android platform, Android features, Android Marketplace, Evolution of Android OS, Android Application Architecture, Android Development Tools, First Android application, How to run and debug applications (Emulator vs. Real device), Android project structure, XML files, Enhancing the first app		
	Applications, Activities and Building User Interface	08	
2	Application: Application Manifest File, Externalizing Resources, Android Application Lifecycle and Android Application Class. User Interface: Fundamental Android UI Design, Layouts, Toast, Button, Toggle Button, Switch Button, Image Button, CheckBox, RadioBox, AlertDialog, Spinner, Auto Complete TextView, RatingBar, DatePicker, TimePicker, ProgressBar, File Download, Introduction to fragments Fragment, Fragment Example. Android Activity: Activity Lifecycle and Android Activity classes, Activity Example, Lifecycle, Creating new views, widget toolbox,		L1, L2, L3, L4, L6
	Adapters(ArrayAdapters, BaseAdapters)	00	
3	Intents, Broad Cast receiver and Internet Resources Intents, Types of Intents (Implicit and Explicit), Linking Activities Using intents, Calling Built-in Applications Using intents, displaying notifications, Creating Intent Filters, Broadcast Receivers, Downloading and Parsing Internet Resources, Using the Download Manager, Internet Services, connecting to Google App Engine, Downloading Data Without Draining the Battery.	08	L1, L2, L3, L4, L6
	Data Persistence and Content Providers	08	
4	Content Providers: Introducing Android Databases, Introducing SQLiteDatabse, DML & DDL Queries in brief, SQLiteOpenHelper, Cursor, SQLite Programming, Android Debug Bridge(adb) tool, Parsing an XML document, Parsing JSON data, Creating Content Providers, Using Content Providers. Adding Search to Your Application, Native Android Content Providers.		L1, L2, L3, L4, L6
	Audio, Video, Camera, Maps, Geocoding and Location Based Services	08	
5	Playing Audio and Video, Manipulating Raw Audio, Using Audio, Using the Camera for Taking Pictures, Recording Video, Using Media Effects, Adding Media to the Media Store. Using Location-Based Services, Using the Emulator with Location-Based Services, selecting a Location Provider, Finding Your Current Location, Location Updates, Proximity Alerts, Geocoder, Map-Based Activities, Displaying Maps.		L1, L2, L3, L4, L6
	Securing and Publishing Android Application	06	
6	Android Security Model, Android's Manifest Permissions, Mobile Security Issues, Recent Android Attacks, Pen Testing Android. Preparing for Publishing, Deploying APK Files.		L1, L2, L3, L6
	Total Hr.	45	

Capstone Project Guidelines

1. The mini project work is to be conducted by a group of three students

2. Each group will be associated with a subject In charge/ mini project mentor. The group should meet with the concerned faculty during Laboratory hours and the progress of work discussed must be documented.

3. The students may do survey for different application which they can create Apps using Android.

4. Students will do Installation, configuration of Android Studio & to create AVD and also try for Cross platform Integrated Development Environment (Any Open Source Tool).

5. Students will try to Design and implement following points in their Mini Project (Android Apps)

- Widget box for Android phone. a)
- Use Layouts b)
- Use Intents c)
- Use Activity d)
- Use SQLite e)
- Use Camera f)
- Use Location API g)
- h) Generate APK file



1. Each group along with the concerned faculty shall identify a potential problem statement for Apps development, on which The study and implementation is to be conducted.

7. Each group may present their work in various project competitions and paper presentations.

8. A detailed report is to be prepared as per guidelines given by the concerned faculty.

Capstone Project Hours Distribution:

Sr. No.	Work to be done	No. of Hours	Cognitive levels of attainment as per Bloom's Taxonomy
1	Study Research papers, articles, mini project title Identification	4	L1, L2
2	Project Title finalization and development of Modules	2	L1, L2
3	Design methodology and tools for implementation	4	L1, L2
4	Implementation of Modules phase 1	4	L1, L2, L3
5	Result Phase I	2	L1, L2, L3, L4
6	Implementation of Modules Phase 2	4	L1, L2, L3
7	Result Phase II	2	L1, L2, L3, L4
8	Testing	2	L1, L2, L3, L4
9	Result validation	2	L1, L2, L3, L4, L5
10	Report Writing	4	L1, L2
	Total Hours	30	

Books and References:

Sr. No	Title	Authors	Publisher	Edition	Year
1	Professional Android 4 Application Development	RETO MEIER	Wrox publication	3rd	2012
2	Android Security attack and defenses, by CRC Press	Abhishek Dubey, Anmol Misra	CRC Press	1st	2013
3	Beginning Android Application Development	Wei-meng Lee	Wrox publication	1st	2011
4	Android Application Development For Dummies	Michael Burton, DonnFelker	John Wiley & Sons	2nd	2012
5	Android Cookbook	Ian F. Darwin	O'Reilly Media	1st	2011

Online Recourses:

Sr.	Website Name	URL	Modul
No.			es
			Covere
			d
	https://developer.android.com	https://developer.android.com/training/basics/firstapp	
	www.tutlane.com	https://www.tutlane.com/tutorial/android/android-introduction	
1	www.tutorialspoint.com	https://www.tutorialspoint.com/android/android_environment_setu	M1
1.		p.htm	1011
		https://www.tutorialspoint.com/android/android_application_comp	
		onents.htm	
	www.tutlane.com	https://www.tutlane.com/tutorial/android/android-ui-controls-	
2.	www.tutorialspoint.com	textview-edittext-radio-button-checkbox	M2
	-	https://www.tutorialspoint.com/android/android_acitivities.htm	



TCET

9

icel

Estd 2001

®

DEPARTMENT OF INFORMATION TECHNOLOGY (IT) (Accredited by NBA for 3 years, 4th Cycle Accreditation w.e.f. 1st July 2022) Choice Based Credit Grading System (CBCGS) Under TCET Autonomy

3.	www.udemy.com www.coursera.org/ www.tutlane.com www.tutorialspoint.com	https://www.udemy.com/learn-android-application-development-y/ https://www.coursera.org/specializations/android-app-development https://www.tutorialspoint.com/android/android_intents_filters.htm	М3		
4.	www.tutlane.com www.tutorialspoint.com	https://www.tutlane.com/tutorial/android/android-content- providers-with-examples https://www.tutlane.com/tutorial/android/android-sqlite-database- with-examples https://www.tutorialspoint.com/android/android_json_parser.htm	M4		
5.	www.tutlane.com www.tutorialspoint.com	https://www.tutlane.com/tutorial/android/android-google-maps- api-with-examples https://www.tutorialspoint.com/android/android_location_based_se rvices.htm https://www.tutorialspoint.com/android/android_camera.htm https://www.tutlane.com/tutorial/android/android-audio-media- player-with-examples	M5		
6.	www.tutlane.com www.tutorialspoint.com	https://www.tutlane.com/tutorial/android/android-test-app-on-real- device-mobile-phone https://www.tutlane.com/tutorial/android/android-publish-app-on- google-play-store	M6		



 TCET

 DEPARTMENT OF INFORMATION TECHNOLOGY (IT

 (Accredited by NBA for 3 years, 4th Cycle Accreditation w.e.f. 1st July 2022)

 Choice Based Credit Grading System (CBCGS)

 Under TCET Autonomy

ce

Estd 2001

T.E Semester - VI

Choice Based Credit Grading Scheme with Holistic and Multidisciplinary Education (CBCGS-HME 2020) TCET Autonomy scheme with effect from A.Y. 2023-24

	B.E. (Information Technology)							Т.Е. Оре	en Elective SEM:	VI
	Course N	Name: Rob	otics Proces	s Automa	ation	tion Course Code : PEC- IT (016
Т	Teaching Scheme (Program Specific)					I	Exami	nation Scheme (Fo	rmative/ Summa	tive)
Modes of Teaching / Learning / Weightage					Ι	Modes	of Continuous Ass	sessment / Evalua	tion	
Hours Per Week				Theory (100)			Oral (25)	Term Work (25)	Total	
Theory	Tutorial	Practical	Contact Hours	Credits	ISE	IE	ESE	OR	TW	
3	-	2@	5	4	20	20	60	25	25	150
IA	IA : Internal Assessment consist of ISE (In-semester Examination) and IE (Innovative Examination) Duration of ISE : 1 Hour									
				@: Capsto			-			
		ESF	E: - End Sei	mester Ex	amir	atio	n Pap	er Duration - 3 Ho	ours	
Prerequi	site: Progra	amming Lar	iguages, Soft	ware proc	ess.					

<u>Course Objective:</u> The course intends to deliver the fundamentals concepts of robotic process automation and the use of various tool for process automation in detail. It also focus on the development of bots and its deployment.

Course Outcomes: Upon completion of the course, student will be able to:

S.No.	Course Outcomes	Cognitive levels of attainment as per Bloom's Taxonomy
1	Understand and analyze business functionalities in Robotics Process Automation	L1, L2,L4
2	Analyze various tool software bots development	L1,L2,L3
3	Understand and apply variable and data manipulation using tool	L1,L2,L4
4	Implementing recorder and scraping utility for robotic process automation	L2,L3,L5
5	Perform exception handling and error reporting for RPA	L2,L3
6	Understand the steps involve for publishing the bots for automation	L2,L3, L5

Module No.	Topics	Hrs.	Cognitive levels of attainment as per Bloom's Taxonomy
1	Introduction Robotic process automation need, benefits, component of RPA, databases , API Programming interface, Artificial Intelligence , Cognitive Automations , Agile , Scrum, Kanban and waterfall. Natural language processing and RPA	07	L1, L2,L4
2	Workflow, Conditional, Looping Statements Introduction, Installation and activation, Interfaces, Different types of workflows, Creating-a-basic-workflow, Debugging, Managing packages, Reusing Library, Source control, Activities guide, Workflow, Control Flow, Sequences, Flowcharts, State Machines, Control Flows, The- assign-activity, The-delay-activity, The-do-while-activity, The-if- activity, The-switch-activity, The-while-activity, The-for-each-activity, The-break-activity	09	L1,L2,L3
3	Variable , Datatable and Recording for RPA Managing-variables, Naming-best-practices, The-variables-panel, Generic- value-variables, Text-variables, True-or-false-variables, Number-variables, Array-variables, Date-and-time-variables, Data-table-variables, Managing-	09	L1,L2,L4



	arguments, Using-arguments, Data Manipulations, Data table, Excel Automation,		
4	Recording and Scraping		L2,L3,L5
	Recording Introduction, Recording Types- Automatic Recording, Manual Recording	09	
	Scraping : Elements, Output-or-screen-scraping-methods, Examples-of- using-output-or-screen-scraping-methods, About-web-scraping, Example- of-using-web-scraping, data scraping		
5	Exception Handling , Debugging and Logging Exception Handling		L2,L3
	Unavailability of element, Handling runtime exceptions, Logging and taking screenshot, Debugging techniques, Collecting crush dumps, Error reporting.	08	
6	Deploy and Marinating Bots publishing using utility		L2,L3, L5
	Publishing workflow, Writing editing publish package to .jsonfile. Overview of Orchestration Server- Queues, assets, process, developing a process. Using an Orchestration server to control bots. Publish and managing update.	06	
	Total Hr.	45	

@: 2 hrs / week for Capstone Project based on the recent topics. Topics can be real time problem statements from industry or other organizations. Progress of the project will be checked on a weekly basis.

Term work consists of at least 2 formative assessment, attendance in lab and project report.

Capstone Project hours:

Work to be done	Hrs.	Cognitive levels of attainment as per Bloom's Taxonomy
Identification and Study RPA tool	4	L1,L2
Project Title Identification and Group formation / Installation of RPA tool	2	L1,L2
Creating-a-basic-workflow w.r.t to the project	2	L1,L2,L3
Modelling or prototype design	2	L1,L2,L3
Implementation (it should include features learn during in curriculum)	12	L1,L2,L3,L5
Testing of the project	4	L2,L3
Report writing and Presentation	4	L1,L2,L3,L
Total Hours	30	



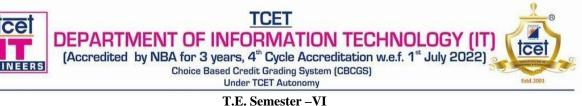
R

Books and References:

S. No.	Title	Authors	Publisher	Edition	Year
	Learning Robotic Process Automation Create software robots and automate business process with the leading RPA tool	Alok Mani Tripathi	Packt	1st	2018
	Robotic Process Automation Projects: Build real-world RPA solutions using UiPath and Automation Anywhere	Nandan Mullakara , Arun Kumar Asokan	Packt	1 st	2020
	The Robotic Process Automation Handbook: A Guide to Implementing RPA Systems 1st ed. Edition	Tom Taulli	Apress	1 st	2020

Online Recourses:

S. No.	Website Name	URL	Modules covered
1.	https://www.tutorialspoi nt.com	https://www.javatpoint.com/rpa	M1
2.	https://www.tutorialspoi nt.com	https://www.tutorialspoint.com/uipath/uipath_robotic_process_automation _working.htm	M2
3.	1 1	https://www.uipath.com/developers/video-tutorials/excel-and-datatables- automation	M3
4.		https://www.tutorialspoint.com/uipath/uipath_studio_data_scraping_and_s creen_scraping.htm	M4
5.		https://www.tutorialspoint.com/uipath/uipath_studio_automation_projects_ and_debugging.htm	M5
6.	1 I I	https://docs.uipath.com/orchestrator/docs/publishing-a-project-from- studio-to-orchestrator	M6



Choice Based Credit Grading Scheme with Holistic and Multidisciplinary Education (CBCGS-HME 2020) TCET Autonomy scheme with effect from A.Y. 2022-23

		B.E. (Info	rmation Te	chnology)				T.	E (SEM : VI)	
		Course Na	me: Digital	Marketing				Course Code: OEC -IT 6011		
Teaching Scheme (Program Specific) Exam				ination S	cheme (Format	tive/ Summative)			
Modes of Teaching / Learning / Weightage Modes of Continuous Assessment /					nent / Evaluatior	ı				
	H	ours Per Wee	ek		Theory (100)		Practical/ Oral (25)	Term Work (25)	Total	
Theory	Tutorial	Practical	Contact Hours	Credits	ISE	IE	ESE	PR/OR	TW	
3	-	-	3	3	20	20	60	-	-	100
			ISE: In-Sen	nester Exam	ination	- Paper	Duration -	– 1 Hour	•	
				IE: Innovat	ive Exa	minatio	n			
		ES	E: End Seme	ester Examin	nation - 1	Paper D	Duration - 2	2 Hours		
Prerequis	ite: Marketir	ng Fundament	als, Digital A	Assets, Digi	tal Syste	m Setu	p and auto	mation		

<u>Course Objective</u>: The course will transform you into a complete digital marketer with expertise in the top eight digital marketing domains — search engine optimization, social media, pay-per-click, conversion optimization, digital analytics, content, mobile, and email marketing. Fast-track your career in digital marketing today with practical training you can apply on the job.

<u>Course Outcomes:</u> Upon completion of the course students will be able to:

Sr. No.	Course Outcomes	Cognitive levels of attainment as per Bloom's Taxonomy
1	Understand Digital Business Models	L1,L2
2	Understand A.I. and machine learning terminologies, mind-set and its application in marketing	L1,L2
3	Build sophisticated machine learning models – learn how to gather and clean data, select an algorithm, train, evaluate and deploy a model	L1,L2
4	Predict churn, sales or score leads with tools	L1,L2,L5
5	Segment customers; build clustering models to drive personalization.	L1,L2,L5,L6
6	Build computer vision models for social visual listening, use natural language processing to predict consumption preferences.	L2,L5

Module No.	Topics	Hrs ·	Cognitive levels of attainment as per Bloom's Taxonomy
1	Introduction - Digital Marketing	7	L1,L2
	Digital Marketing Skills empowered by AI :SEO, Search Engine Marketing, Social Media Marketing, Web Analytics, Email Marketing,		
	Content Marketing, Influencer Marketing, Conversion Rate Optimization,		
	Tools Based Marketing, Lifecycle Marketing Automation.		
2	Full Funnel Marketing	8	L1,L2,L3
	Acquisition: Content marketing, landing page testing, campaign optimization, conversion rate optimization, lead scoring, competition and		
	trend analysis, predict sales, optimize product pricing, programmatic		
	media buying, segmentation and clustering for targeting, personalization. Activation		
	Personalization, psychographic segmentation, behavioral segmentation		

	TCET DEPARTMENT OF INFORMATION TECHNOLO (Accredited by NBA for 3 years, 4 th Cycle Accreditation w.e.f. 1 st Jul Choice Based Credit Grading System (CBCGS) Under TCET Autonomy	GY (y 202	
	RetentionPredict churn, customer care chatbot, sentiment analysis, visual sociallistening, personalizationRevenuePredict and maximize customer lifetime value, recommender systems, market basket analysisReferralPredict whether user recommend your product		
3	Marketing framework and toolsPlanning:Hubspot, Brightedge, Node, Crayon, Equals3, Marketmuse, Pathmatics, Calibermind, Alegion, NetraProduction : Acrolinx, Narrative Science,Clarifai, GumGum, phrasee, curate AttentioninsightPersonalization : Uberflip, Klevu, Seventh Sense, Blueshift, Promotion : Yext, Albert, Onespot, Cortex, Siftrock, inPowered, Performance :Monkeylearn, PaveAI,	8	L1,L2,L3,L5
4	Predictive Analytics Fundamentals of predictive analytics, Prediction model for lead scoring and sales forecasting, churn prediction model,Predictive modelling for customer behaviour, automated segmentation	7	L1,L2,L3,L5
5	Psychographics, NLP and Computer Vision Customer psychographics, leveraging personality traits to predict consumption preferences using NLP, Detect emotions, assign labels, understand text from images, detect news events, logos using Computer Vision	7	L1,L2,L3,L5
6	Futuristic Marketing IoTs Augmented Reality, Virtual Reality and XR for Marketing, Blockchain and smart contracts for marketing, NeuroMarketing, Wearable Tech, Personal Chatbots	8	L2,L3
	Total Hours	45	

Books and References:

Sr. No	Title	Authors	Publisher	Edition	Year
1	Artificial intelligence marketing and predicting consumer choice: an overview of tools and techniques	Struhl, S.	Kogan Page Publishers	Third	2017
2	AI for Marketing and Product Innovation: Powerful New Tools for Predicting Trends, Connecting with Customers, and Closing Sales.	Appel, A., Sthan unathan, S., Prad eep, A. K.	Wiley.	Third	2018
3	Artificial intelligence for marketing: practical applications	Sterne, J.	John Wiley & Sons	Fourth	2017
4	Using Artificial Intelligence in Marketing: How to harness AI and maintain the competitive edge.	King, K.	Kogan Page Publishers	First	2019

Online References:

Sr. No.	Website Name	URL	Modules Covered
1	https://www.iimcal.ac .in/	https://iimcal.talentsprint.com/ai-powered- marketing/index.html?utm_source=googlesearch& utm_medium=cpc&utm_campaign=iimc-aipm- googlesearch-india&utm_content=ai-in-marketing- by-	M1,M2,M3,M4,M5,M6



TCET

DEPARTMENT OF INFORMATION TECHNOLOGY (IT) (Accredited by NBA for 3 years, 4th Cycle Accreditation w.e.f. 1st July 2022) Choice Based Credit Grading System (CBCGS) Under TCET Autonomy



9

		iimc&gclid=CjwKCAjwyo36BRAXEiwA24CwG VQrXnOTpcARRsFtvt8b9VAPqwV7KGPFmPyx 36i1Zafl_7Br10JEEhoChC4QAvD_BwE/		
2	https://www.coursera. org/	https://www.coursera.org/learn/uva-darden- market-analytics	M4,M5,M6	
3	https://academy.hubsp ot.com/	https://academy.hubspot.com/courses/artificial- intelligence-and-machine-learning-in- marketing?_hstc=89107140.de4401799f3edce1fd 42a1704a37ab4a.1598174195879.1598174195879. 1598174195879.1&_hssc=89107140.1.15983363 23938&_hsfp=3825083997&hsCtaTracking=e4d 097a0-ed0c-4f82-8e93- e9016ea31749%7C00439f3d-17bf-4431-af12- 50a507004fcd	M1,M2,M3,M4,M5,M6	



TCET DEPARTMENT OF INFORMATION TECHNOLOGY (IT) (Accredited by NBA for 3 years, 4th Cycle Accreditation w.e.f. 1st July 2022) Choice Based Credit Grading System (CBCGS) Under TCET Autonomy

T.E. Semester –VI

Choice Based Credit Grading Scheme with Holistic and Multidisciplinary Education (CBCGS-HME 2020) TCET Autonomy scheme with effect from 2023-24

B.E (Information Technology)								T.E.(SEM : VI)				
Course Name: Software Process Automation								Course	Course Code : OEC-IT 6012			
	Teachin	g Scheme (F	rogram Speci	fic)		I	Examinat	tion Scheme (Forn	native/ Summati	ve)		
I	Modes of Te	aching / Lea	arning / Weigł	ntage		I	Modes of	Continuous Asses	sment / Evaluat	ion		
Hours Per Week						Theor (100	•	Practical/O ral (25)	Term Work (25)	Total		
Theory	Tutorial	Practical	Contact Hours	Credits	IS E	IE	ESE	PR /OR	TW			
3	-	-	3	3	20	20	60	-	-	100		
			ISE: In-Sen ESE: End Se	IE: Inno	vative E	xamina	ation					
		Prerec	luisite: Object	Oriented Pr	rogramn	ning, F	rontend B	ackend connectivit	ty			

Course Objective:

The objective of the course is to introduce to the students about the integration people involved in the software process with the development and tools required for automation of the project development.

<u>Course Outcomes:</u> Upon completion of the course students will be able to:

SN	Course Outcomes	Cognitive levels of attainment as per Bloom's Taxonomy
1	Understand the importance of process automation and models of software process	L1, L2
2	Analyze the security and configuration management	L1, L2, L3,L4
3	Understand and apply the build concepts using a build tool	L1, L2, L3,L4
4	Understand the testing concepts and apply them to the project	L1, L2, L3,L4
5	Identify the activities in agile project management and use a tool for the same	L1, L2, L3,L4
6	Understand and identify the various principles of quality assurance	L1, L2, L3,L4

Modul e No.	Topics	Hrs.	Cognitive levels of attainment as per Bloom's Taxonomy
1	Introduction to process Automation		L1, L2
	Importance of process automation, types of models, prescriptive and descriptive models, Devops model, process modelling objectives and goals	6	
2	Automation of config management		L1, L2, L3,L4
	overview of configuration management, Github and git tool	8	
3	Build automation		L1, L2, L3,L4



TCET

Estd, 2001

DEPARTMENT OF INFORMATION TECHNOLOGY (IT) (Accredited by NBA for 3 years, 4th Cycle Accreditation w.e.f. 1st July 2022) Choice Based Credit Grading System (CBCGS) **Under TCET Autonomy**

Overview of build management, Jenkins tool for build management 4 **Test automation** 4 8 L1, L2, L3, L4 Overview of testing concepts, test cases, selenium tool **Project management** 5 L1, L2, L3, L4 8 Project management concepts, agile team, Atlasian jira project management tool Quality management 11 L1, L2, L3, L4 6 Quality concepts and metrics, CMMI, ISO, spice, six sigma, Total Quality management **Total Hours** 45

Books and References:

	Title	Authors	Publisher	Edition	Year
1	The DevOps handbook	Gene Kim, Jez Humble, Ptrik Debois & John Willis	IT revolution Press	first Edition	2016
2	Selenium WebDriver 3 Practical Guide: End-to- end Automation Testing for Web and Mobile Browsers with Selenium WebDriver	Satya Avasarala	Packt Publishing Ltd,	Second Edition	2018

Online Resources:

S. No.	Website Name	/URL	Modules Covered
1	www.researchgate.c om	https://www.researchgate.net/publication/258865356_So ftware_Process_Definition_and_Management	M6




Choice Based Credit Grading Scheme with Holistic and Multidisciplinary Education (CBCGS-HME 2020) TCET Autonomy scheme with effect from 2022-23

B.E. (Information Technology)							T.E. SEM: VI			
Course Name :Entrepreneurship Development and Management							Course Code : OEC IT-6013			
Т	eaching Scl	neme (Progr	am Specifi	c)		Exar	nination S	Scheme (Forma	tive/ Summative	e)
Mod	es of Teach	ing / Learn	ing / Weigh	itage		Mod	es of Con	tinuous Assessn	nent / Evaluatio	n
Hours Per Week						Theo (10	·	Practical/Or al (25)	Term Work (25)	Total
Theory	Tutorial	Practical	Contact Hours	Credits	ISE	IE	ESE	PR/OR	TW	
3	-	-	3	3	20	20	60	-	-	100
		IS	E: In-Semes	ster Examir	nation -	Paper	Duration	i – 1 Hour		
				IE: Innova	ative Ex	amina	ation			
		ESF	E: End Seme	ester Exami	nation	- Pape	er Duratio	n - 2 Hours		
The weig	The weightage of marks for continuous evaluation of Term work/Report: Formative (40%), Timely completion of									
	practical (40%) and Attendance / Learning Attitude (20%)									
Prerequi	site: entrepr	eneurial min	dset							

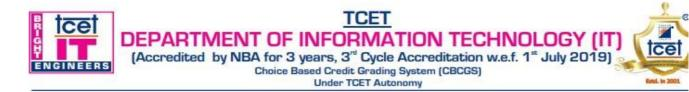
Course Objective: The course intends to inculcate entrepreneurial skills into the students and groom the aspiring learner to establish and successfully run an enterprise.

Course Outcomes: Upon completion of the course students will be able to

Sr No	Course Outcomes	Cognitive levels of attainment as per Bloom's Taxonomy
1	Recognize an overview of basic entrepreneurship concepts	L1, L2
2	Design a business plan and understand importance of capital	L1, L2, L3, L4, L5, L6
3	Discuss the rules and legislation w.r.t. entrepreneurship	L1, L2
4	Identify sources for organizational assistance in this field	L1, L2
5	Use knowledge gained for effective management of business	L1, L2, L3
6	Recognize ways of achieving success in business	L1, L2



Module No.	Topics	Hrs.	Cognitive levels of attainment as per Bloom's Taxonomy
1	Overview of Entrepreneurship		Taxonomy
	Definition, Importance, Roles and Functions, Evolution of term 'Entrepreneurship', Factors influencing Entrepreneurship, Characteristics of an Entrepreneur, of Types of Entrepreneur, Contribution of Government Agencies in Sourcing information for Entrepreneurship, Role of Entrepreneurship in the National Economy	5	L1, L2
2	Business Plans and importance of capital to Entrepreneurship		
	Preliminary and Marketing Plans, Management and Personnel, Start-up Costs and Financing as well as Projected Financial Statements, Legal Section, Insurance, Suppliers and Risks, Assumptions and Conclusion, Capital and its Importance to the Entrepreneur Entrepreneurship And Business Development: Starting a New Business, Buying an Existing Business, New Product Development, Business Growth and the Entrepreneur Law and its Relevance to Business Operations	10	L1, L2, L3, L4, L5, L6
3	Rules and Legislation		
	Applicability of Legislation, Industries Development (Regulations) Act, 1951, Factories Act, 1948, The Industrial Employment (Standing Orders) Act, 1946, West Bengal Shops and Establishment Act, 1963, Environment (Protection) Act, 1986, The sale of Goods Act, 1950, Industrial Dispute Act 1947	6	L1, L2
4	Organization Assistance		
	Assistance to an entrepreneur, New Ventures, Industrial Park (Meaning, features, & examples), Special Economic Zone (Meaning, features & examples), Financial assistance by different agencies, MSME Act Small Scale Industries, Carry on Business (COB) license, Environmental Clearance, National Small Industries Corporation (NSIC), Government Stores Purchase scheme (e-tender process), Excise exemptions and concession, Exemption from income tax, Quality Standards with specialreference to ISO, Financial assistance to MSME, Modernization assistance tosmall scale unit, The Small Industries Development Bank of India (SIDBI), The State Small Industries Development Corporation (SSIDC), Export oriented units, Shilpabandhu-M Incentives for entrepreneurs, Other agencies for industrial assistance, Directorate General of Supplies and Disposals(DGS & D), Khadi and Village Industries Commission (KVIC), Industrial Estate	11	L1, L2
5	Effective Management of Business		
	Issues and problems faced by micro and small enterprises and effective management of M and S enterprises (risk management, credit availability, technology innovation, supply chain management, linkage with large industries), exercises, e-Marketing Women Entrepreneurship Development, Social entrepreneurship-role and need, EDP cell, role of sustainability and sustainable development for SMEs, case studies, exercises	8	L1, L2, L3
6	Achieving success in small business		
	Stages of the small business life cycle, four types of firm-level growth strategies, Options – harvesting or closing small business Critical Success factors of small business	5	L1, L2
	Total Hours	45	



Books and Reference:

Sr	Title	Authors	Publisher	Edition	Year
1	Entrepreneurship Development and Management	Dr. A. K. Singh	Laxmi Pub. Ltd.	First	2009
2	Entrepreneur and Entrepreneurship	Mohd Asif Hasan			
3	Small Business and Entrepreneurship	S. Anil Kumar	I. K. International pvt. Ltd.	First	2008

Online Resources:

Sr	Website Name	URL	Modules Covered
1	www.nptel.ac.in	https://nptel.ac.in/courses/110/106/110106141/	M1-M6
2	www.coursera.org	https://www.coursera.org/specializations/wharton- entrepreneurship	M1-M6



Choice Based Credit Grading Scheme with Holistic and Multidisciplinary Education (CBCGS-HME 2020) TCET Autonomy scheme with effect from 2023-24

B.E. (Information Technology)							T.E. SE	M: VI		
Course Name : Cyber Security and Laws						Course Code : OEC IT- 6014				
Teachin	Teaching Scheme (Program Specific) Examination Sch					heme (Formative/ S	ummative)		
Modes of	of Teaching	g / Learning	g / Weighta	age	Mod	les of	Conti	nuous Assessment /]	Evaluation	1
Η	ours Per V	Veek			The	ory		Practical/Oral /Presentation	Term Work	Total
Theory	Tutorial	Practical	Contact Hours	Credits				PR	TW	
			Hours		ISE	Ι	ES			
						Е	E			100
3			3	3						
5	-	-	5	5	2	20	60			
					$ \begin{bmatrix} 2 \\ 0 \end{bmatrix} $	20	00			
			ISE: In-	Semester	·Exan	inati	on - Pa	per Duration – 1 Hou	r	
				E: Innova				-		
		ESE: H	End Semest	ter Exami	nation	- Pap	ber Dur	ation - 2 Hours		
The w	The weightage of marks for continuous evaluation of Term work/Report: Formative (40%), Timely									
				cor	npletio	on				
		of pract	ical (40%)	and Atter	ndance	/ Lea	arning .	Attitude (20%)		
Prerequ	isite: Crypt	tography an	d Network	Security						

<u>Course Objective</u>: The course intends to deliver the fundamental knowledge to understand concepts of cyber law, intellectual property, cybercrimes, trademarks, domain theft, tools used in cyber security and analyze security policies, protocols applied in Indian IT Act 2008, security standards compliances.

<u>Course Outcomes:</u> Upon completion of the course students will be able to:

SN	Course Outcomes	Cognitive levels of attainment as per Bloom's Taxonomy
1	Understand the concept of cybercrime and its effect on outside world	L1
2	Interpret and apply IT law in various legal issues, Analyse security challenges and issues	L1, L2, L3, L4
3	Understand and analyse various attack using tools like wire shark, key logger etc.	L1
4	Distinguish different aspects of cyber law	L1, L2, L3, L4
5	Study India IT Act and analyse different case studies	L1, L2, L3, L4
6	Apply Information Security Standards compliance during software design and development	L1, L2, L3, L4



Module No	Topics	Hrs	Cognitive levels of attainment as per Bloom's Taxonomy
	Introduction to Cybercrime		
1	Introduction to Cybercrime: Cybercrime definition and origins of the world,Cybercrime and information security, Classifications of cybercrime, Cybercrime and the Indian ITA 2000, A global Perspective on cybercrimes	07	L1
	Symmetric and Asymmetric Cryptography		
2	Introduction to symmetric cryptography, Substitution cipher, transposition cipher, stream and block cipher, and arithmetic modes for block ciphers, Introduction to asymmetric cryptography Primes, factorization, Fermat's little theorem, Euler's theorem, and extended Euclidean algorithm, RSA, attacks on RSA, Diffie Hellman key exchange, Message integrity, message authentication, MAC, hash function, H MAC	09	L1, L2, L3, L4
	Cyber offenses & Cybercrime		
3	Cyber offenses & Cybercrime: How criminal plan the attacks, Social Engg, Cyber stalking, Cyber café and Cybercrimes, Bot nets, Attack vector, Cloud computing, Proliferation of Mobile and Wireless Devices, Trends in Mobility, Credit Card Frauds in Mobile and Wireless Computing Era, Security Challenges Posed by Mobile Devices, Registry Settings for Mobile Devices, Authentication Service Security, Attacks on Mobile/Cell Phones, Mobile Devices: Security Implications for Organizations, Organizational Measures for Handling Mobile, Devices-Related Security Issues, Organizational Security Policies and Measures in Mobile Computing Era, Laptops	10	LI
	Tools and Methods Used in Cyber line		
4	Phishing, Password Cracking, Key loggers and Spywares, Virus and Worms, Steganography, DoS and DDoS Attacks, SQL Injection, Buffer Over Flow, Attacks on Wireless Networks, Phishing, Identity Theft (ID Theft)	08	L1, L2, L3, L4
	The Concept of Cyberspace		
5	E-Commerce, The Contract Aspects in Cyber Law ,The Security Aspect of Cyber Law ,The Intellectual Property Aspect in Cyber Law , The Evidence Aspect in Cyber Law , The Criminal Aspect in Cyber Law, Global Trends in Cyber Law , Legal Framework for Electronic Data Interchange Law Relating to Electronic Banking , The Need for an Indian Cyber Law	09	L1, L2, L3, L4
	Indian IT Act.		
6	Cyber Crime and Criminal Justice: Penalties, Adjudication and Appeals Under the IT Act, 2000, IT Act. 2008 and its Amendments	07	L1, L2, L3, L4
	Total Hours	45	

Books and References:

Sr. No.	Title	Authors Publisher		Edition	Year
1	Cyber Security	Nina Godbole, Sunit	Wiley India ,New Delhi	2nd	2011
		Belapure			
2	The Indian Cyber Law	Suresh T. Vishwanathan	Bharat Law House, New Delhi	2nd	2015
3	Cyber Law & Cyber Crimes	Advocate Prashant Mali	Snow White Publications,	2nd	2015
			Mumbai		
4	Information Systems Security	Nina Godbole	Wiley India, New Delhi	2nd	2014
5	Cyber Security & Global Information Assurance	Kennetch J. Knapp	Information Science Publishing	1st	2009



TCET DEPARTMENT OF INFORMATION TECHNOLOGY (IT) (Accredited by NBA for 3 years, 4" Cycle Accreditation w.e.f. 1" July 2022) Choice Based Credit Grading System (CBCGS) Under TCET Autonomy

Online Resource

S.No.	Website Name	URL	Modules covered
1.	http://www.cyberralegalser vices.com	http://www.cyberralegalservices.com/detail-casestudies.php	M1
2.	https://www.tutorialspoint. com	https://www.tutorialspoint.com/information_security_cyber_law/off ences_and_penalties	M2
3.	https://www.educba.com	https://www.educba.com/32-most-important-cyber-security-tools/	M3
4.	https://www.itu.int	https://www.itu.int/en/ITU- D/Cybersecurity/Documents/Introduction%20to%20the%20Concep t%20of%20IT%20Security.pdf	M4
5.	https://www.tutorialspoint. com	https://www.tutorialspoint.com/information_security_cyber_law/inf ormation_technology_act.htm	M5
6.	https://www.cimcor.com	https://www.cimcor.com	M6



Choice Based Credit Grading Scheme with Holistic and Multidisciplinary Education (CBCGS-HME 2020) TCET Autonomy scheme with effect from 2023-24

B.E. (Information Technology)								T.E. SEM: VI						
Course Name: Reliability Engineering								Course Code: OEC-IT 6015						
Teaching Scheme (Program Specific) Examinat						ation sche	eme (Fo	rmati	ive/Su	immative)				
Mod	es of Teach	ing / Learni	ing / Weigl	ntage		N	Iodes o	of Continu	ious Ass	essm	ent / H	Evaluation		
Hours Per Week- Theory (100)						Practical/Oral (25)		Term Work (25)		Total				
Theory	Tutorial	Practical	Contact	Credits	ISE	IE	ESE	PI	R	TŴ		TW		
·			Hours							100				
03	-	-	3	3	20	20	60	-	-	-	-			
			ISE: In-Se	emester Exa	aminati	on - I	Paper D	uration –	1 Hour					
				IE: In	novativ	e Exa	minatio	on						
		I	ESE: End S	emester Ex	kaminat	tion -	Paper I	Duration -	2 Hours					
The w	eightage of	f marks for	continuou	s evaluatio	n of Te	erm v	vork/R	eport: For	rmative ((40%)	, Tim	ely completion of		
	2 0			oractical (4				-				• •		
Prerequi	site: Signal	ls and Syste	ms, Contro	ol systems										

Course Objective: To impart various aspects of probability theory, system reliability, and maintainability, availability and FMEA procedure.

Course Outcomes: Students will be able to:

SN	Course Outcomes	Cognitive Levels as per Bloom's Taxonomy
1	Understand and apply the concept of Probability to engineering problems	L1,L2,L3
2	Apply various reliability concepts to calculate different reliability parameters	L1,L2,L3,L4
3	3Estimate the system reliability of simple and complex systems	L1,L2,L3
4	. Carry out a Failure Mode Effect and Criticality Analysis	L1,L2,L3,L4

Module No.	Topics	Hrs.	Cognitive Levels as per Bloom's Taxonomy
1	Probability theoryProbability: Standard definitions and concepts; Conditional Probability, Baye's Theorem. Probability Distributions: Central tendency andDispersion; Binomial, Normal, Poisson, Weibull, Exponential, relations between them and their significance. Measures of Dispersion: Mean, Median, Mode, Range, Mean Deviation, Standard Deviation, Variance, Skewness and Kurtosis.	09	L1,L2,L3
2	Reliability Concepts Reliability Concepts: Reliability definitions, Importance of Reliability, Quality Assurance and Reliability, Bath Tub Curve. Failure Data Analysis: Hazard rate, failure density, Failure Rate, MeanTime ToFailure (MTTF), MTBF, Reliability Functions. Reliability Hazard Models: Constant Failure Rate, Linearly increasing, TimeDependent Failure Rate, Weibull Model. Distribution functions and reliability analysis.	09	L1,L2,L3,L4

BR-GI	Image: Second state sta						
	System Reliability:						
	System Reliability: System Configurations: Series, parallel, mixed						
3	configuration, k out	07	L1,L2,L3				

	of n structure, Complex systems		,,
	Reliability Improvement:		
4	Reliability Improvement: Redundancy Techniques: Element redundancy, Unit redundancy, Standby redundancies. Markov analysis.	08	L1,L2
	System Reliability Analysis – Enumeration method, Cut-set method, Success, Path method, Decomposition method.		
	Maintainability and Availability		
	Maintainability and Availability: System downtime, Design for		
5	Maintainability: Maintenance requirements, Design methods: Fault Isolation and self-	06	L1,L2,L3,L4
	diagnostics, Parts standardization and Interchangeability, Modularizationand		
	Accessibility, Repair Vs Replacement.		
	Availability – qualitative aspects.		
	Failure Mode, Effects and Criticality AnalysisFailure mode effects analysis: severity/criticality analysis, FMECA		
6	examples. Fault tree construction, basic symbols, development of functional	06	L1,L2,L3,L4
	reliability block diagram, Fau1t tree analysis and Event treeAnalysis		
	Total Hours:	45	

Books and References:

S. No	Title	Authors	Publisher	Edition	Year
110					
1	Reliability Engineering",	L.S. Srinath,	"Affiliated East- Wast Press (P) Ltd	3 rd Edition	1985
2	"Reliability and Maintainability Engineering	Charles E. Ebeling	Tata McGraw Hill.	4 th Edition	2015
3	Engineering Reliability	B. S. Dhillion C. Singh,	John Wiley & Sons	5 th edition	1980
4	Practical Reliability Engg.",	P.D.T. Conor	John Wiley & Sons	3 rd Edition	1985.
5.	Reliability in Engineering Design	K.C. Kapur, L.R. Lamber son	John Wiley & Sons.	3 rd Edition	1989
6.	Probability and Statistics	Murray R. Spiegel	Tata McGraw- Hill Publishing Co. Ltd.	5 th edition	1980



Choice Based Credit Grading Scheme with Holistic and Multidisciplinary Education (CBCGS-HME 2020) TCET Autonomy scheme with effect from 2022-23

B.E. (Information Technology)	T.E. SEM: VI
Course Name: Product Life Cycle Management	Course Code: OEC-IT 6016

Teaching Scheme (Program Specific)					Examination Scheme (Formative/ Summative)					
Modes	of Teaching	/ Learning / Weightage Modes of Continuous Assessment / Evaluation					uation			
Hours Per Week			Theory(100)			Practical/O ral (20)	Term Work (20)	Total		
Theor	Tutoria	Practica	Contact	Cred	ISE	IE	ESE	PR/ OR	TW	
У	1	1	Hours	its						
3	-	-	3	3	20	20	60	-	-	100
			ISE: In-Seme	ester Exar	nination -	Paper D	Duration –	1 Hour		
				IE: Inno	ovative E	xaminati	on			
		Ε	SE: End Sem	nester Exa	mination	- Paper	Duration -	2 Hours		
The weightage of marks for continuous evaluation of Term work/Report: Formative (40%), Timely completion of										
					and Atte	_			- 1	
Prerequ	isite: Produc	t Design and	Developmen	nt, Quality	v and Rel	iability E	Engineerin	g		

Course Objectives:

Course intend to provide an exposure to new product development program and guidelines for designing and developing a product and apply the knowledge of Product Data Management & PLM strategies.

Course Outcomes:

Sr. No	Course Outcomes	Cognitive levels as per bloom's Taxonomy
1	Illustrate knowledge about phases of PLM, PLM strategies and methodology for PLM feasibility study and PDM implementation	L1, L2
2	Illustrate various approaches and techniques for designing and developing products.	L1
3	Apply product engineering guidelines / thumb rules in designing products for moulding, machining, sheet metal working etc	L1, L2, L3, L4
4	Acquire knowledge in applying virtual product development tools for components, machining and manufacturing plant	L1, L2, L3, L4
5	Apply Integration of Environmental Aspects in Product Design	L1, L2, L3, L4
6.	Illustrate knowledge about Life Cycle Assessment and Life Cycle Cost Analysis	L1, L2

Module	Topics	Hrs.	Cognitive levels
No.			as per
			bloom's Taxonomy



TCET DEPARTMENT OF INFORMATION TECHNOLOGY (IT) (Accredited by NBA for 3 years, 4th Cycle Accreditation w.e.f. 1st July 2022) Choice Based Credit Grading System (CBCGS) Under TCET Autonomy



Introduction to Product Lifecycle Management (PLM) and PLM Strategies Image: Comportant Component Component (PLM), Need for PLM, Product Lifecycle Phases, Opportunities of Globalization, Pre-PLM Environment, PLM Paradign, Importance & Beerfits of PLM, Widespreed Impact of PLM, Focus and Application, APplication, APplication, Sharing Starting the PLM Initiative, PLM Applications Introduction of Clobalization, Pre-PLM Applications 1 Project, Sturting the PLM Initiative, PLM Applications Initiation of Clobalization, PLM Strategy, Change management for PLM Initiation of PLM 2 Organization and Decomposition in Product Design, Trypologies of Design Process, Models, Reference Model, Product Design in the Context of the ProductDevelopment Process, Relation with the Development Process Planning Phase, Relation with the Product Development (PDM) Initiation of PDM 2 Organization and Life Cycle Approach, New Product Development (PDM) and Strategies, Product Configuration and Variant Management, The Design for X System, Objective Properties and Design for X Tools, Choice of Design for X Tools, Choice of Design for X System, Strategies, Product Development Tools, Toro components, machines, and manufacturing plantian, 3D CAD Systems and rimportance, Component Tools: For components, machines, and manufacturing planting, Model analysis, Modeling and simulations in Product Design. 6 L1, L2, L3, L4 4 Integration of Environmental Aspects in Product Design. Integration of Environmental Aspects in Product Design. 6 5 Integration of Envionomental Aspects in Product Design. 6				
1 Product Lifecycle Management (PLM), Need for PLM, Product Lifecycle Phases, Opportunities of Globalization, Pre-PLM Environment, PLM Paradigm, Importance & Benefits of PLM, Widespread Impact of PLM, Focus and Application, A PLM Project, Starting the PLM Initiative, PLM Applications Industrial strategies, Strategy elements, its identification, selection and implementation, Developing PLM Vision and PLM Strategy, Change management for PLM 11 2 Product Design Product Design Product Design, Organization and Development Process, Engineering Design, Organization and Decomposition in Product Design, Typologies of Design Process 10 2 Models, Reference Model, Product Design, Inthe Context of the ProductDevelopment Process, Relation with the Development Process, Planting Phase, Relation with the Development Process Planting Phase, Relation with the Development Process of Concurrent Engineering, Concurrent Engineering, Concurrent Engineering, Concurrent Engineering, Concurrent Engineering, Concurrent System, Objective Properties and Design for X Tools, Choice of Design for X Tools and Their Use in the Design Process 10 3 Product Data Management (PDM) Product Data Management (PDM) 6 L1, L2, L3, L4 4 Virtual Product Development Tools: For components, machines, and manufacturing plants, 3D CAD systems and relative rendering techniques, Digital mock-up, Model building, Model analysis, Modeling and simulations in Product Design, Examples/Case studies. 6 L1, L2, L3, L4 5 Integration of Environmental Aspects in Product Design 6 L1, L2, L3, L4 6				
2 Product Design: Product Design and Development Process, Engineering Design, Organization and Decomposition in Product Design, Typologies of Design Process Models, Reference Model, Product Design in the Context of the ProductDevelopment Process, Relation with the Development Process Planning Phase, Relation with the Post design Planning Phase, Methodological Evolution in Product Design, Concurrent Engineering, Characteristic Features of Concurrent Engineering, Characteristic Features of Concurrent Engineering, Concurrent Engineering, Characteristic Features of Concurrent Engineering, Concurrent Engineering, Characteristic Features of Concurrent Engineering, Characteristic Reatures of Concurrent Engineering, Concurrent Product Onesign for X Tools, Choice of Design for X Tools and Their Use in the Design Process 3 Product Data Management (PDM) 6 L1, L2, L3, L4 4 Virtual Product Development Tools: For components, machines, and manufacturing plants, 3D CAD systems and realistic rendering techniques, Digital mock-up, Model building, Model analysis, Modeling and simulations in Product Design, Examples/Case studies. 6 L1, L2, L3, L4 5 Design for Environmental Aspect	1	Product Lifecycle Management (PLM), Need for PLM, Product Lifecycle Phases, Opportunities of Globalization, Pre-PLM Environment, PLM Paradigm, Importance & Benefits of PLM, Widespread Impact of PLM, Focus and Application, A PLM Project, Starting the PLM Initiative, PLM Applications Industrial strategies, Strategy elements, its identification, selection and implementation, Developing PLM Vision and PLM Strategy, Change management for	11	L1, L2
3Product Data Management (PDM):Product and Product Data, PDM systems and importance, Components of PDM, Reason for implementing a PDM system, financial justification of PDM, barriers to PDM implementation6L1, L2, L3, L44Virtual Product Development Tools Virtual Product Development Tools: For components, machines, and manufacturing plants, 3D CAD systems and realistic rendering techniques, Digital mock-up, Model building, Model analysis, Modeling and simulations in Product Design, Examples/Case studies.6L1, L2, L3, L45Integration of Environmental Aspects in Product Design Integration of Environmental Aspects in Product Design: Sustainable Development, Design for Environment, Need for Life Cycle Environmental Strategies, Useful Life Extension Strategies, End-of-Life Strategies, Introduction of Environmental Strategies into the Design Process, Life Cycle Environmental Strategies and Considerations for Product Design6L1, L2, L3, L46Life Cycle Assessment and Life Cycle Cost Analysis Life Cycle Assessment, Phases of LCA in ISO Standards, Fields of Application and Limitations of Life Cycle, Evolution of Models for Product Life Cycle Cost Analysis. Introduction to Industry 4.0, Design principles and Challenges, Applications of Industry 4.0L1, L2L1, L2	2	Product Design: Product Design and Development Process, Engineering Design, Organization and Decomposition in Product Design, Typologies of Design Process Models, Reference Model, Product Design in the Context of the ProductDevelopment Process, Relation with the Development Process Planning Phase, Relation with the Post design Planning Phase, Methodological Evolution in Product Design, Concurrent Engineering, Characteristic Features of Concurrent Engineering, Concurrent Engineering and Life Cycle Approach, New Product Development (NPD) and Strategies, Product Configuration and Variant Management, The Design for X System, Objective Properties and	10	LI
Virtual Product Development Tools L1, L2, L3, L4 4 Virtual Product Development Tools: For components, machines, and manufacturing plants, 3D CAD systems and realistic rendering techniques, Digital mock-up, Model building, Model analysis, Modeling and simulations in Product Design, Examples/Case studies. 6 5 Integration of Environmental Aspects in Product Design 6 5 Design for Environment, Need for Life Cycle Environmental Strategies, Useful Life Extension Strategies, End-of-Life Strategies, Introduction of Environmental Strategies and Considerations for Product Design 6 6 Life Cycle Assessment and Life Cycle Cost Analysis 6 6 Life Cycle Assessment, Phases of LCA in ISO Standards, Fields of Application and Limitations of Life Cycle Assessment, Cost Analysis and the Life Cycle Cost Analysis and the Life Cycle Cost Analysis. Analysis. Introduction to Industry 4.0, Design principles and Challenges, Applications of Industry 4.0 6	3	Product Data Management (PDM):Product and Product Data, PDM systems and importance, Components of PDM, Reason for implementing a PDM system,	6	L1, L2, L3, L4
5Integration of Environmental Aspects in Product Design: Sustainable Development, Design for Environment, Need for Life Cycle Environmental Strategies, Useful Life Extension Strategies, End-of-Life Strategies, Introduction of Environmental Strategies into the Design Process, Life Cycle Environmental Strategies and Considerations for Product Design6L1, L2, L3, L46Life Cycle Assessment and Life Cycle Cost AnalysisLife Cycle Assessment and Life Cycle Cost Analysis: Properties, and Framework of Life Cycle Assessment, Phases of LCA in ISO Standards, Fields of Application and Limitations of Life Cycle Assessment, Cost Analysis and the Life Cycle Approach, General Framework for LCCA, Evolution of Models for Product Life Cycle Cost Analysis. Introduction to Industry 4.06	4	Virtual Product Development Tools Virtual Product Development Tools: For components, machines, and manufacturing plants, 3D CAD systems and realistic rendering techniques, Digital mock-up, Model building, Model analysis, Modeling and simulations in Product Design,	6	L1, L2, L3, L4
6 Life Cycle Assessment and Life Cycle Cost Analysis: Properties, and Framework of Life Cycle Assessment, Phases of LCA in ISO Standards, Fields of Application and Limitations of Life Cycle Assessment, Cost Analysis and the Life Cycle Approach, General Framework for LCCA, Evolution of Models for Product Life Cycle Cost Analysis. Introduction to Industry4.0, Design principles and Challenges, Applications of Industry 4.0 6 Total Hours: Total Hours:	5	Integration of Environmental Aspects in Product Design: Sustainable Development, Design for Environment, Need for Life Cycle Environmental Strategies, Useful Life Extension Strategies, End-of-Life Strategies, Introduction of Environmental Strategies into the Design Process, Life Cycle Environmental Strategies and Considerations for Product Design	6	L1, L2, L3, L4
Total Hours:	6	Life Cycle Assessment and Life Cycle Cost Analysis: Properties, and Framework of Life Cycle Assessment, Phases of LCA in ISO Standards, Fields of Application and Limitations of Life Cycle Assessment, Cost Analysis and the Life Cycle Approach, General Framework for LCCA, Evolution of Models for Product Life Cycle Cost Analysis. Introduction to Industry4.0, Design principles and Challenges,	6	L1, L2
		Total Hours:	45	

Books and References:

SN	Title	Authors	Publisher	Edition	Year
1	Product Lifecycle	John Stark	Springer-		
	Management: Paradigm		Verlag	1st Editio	2004
	for 21st Century			n	
	Product Realisation				



Choice Based Credit Grading Scheme with Holistic and Multidisciplinary Education (CBCGS-HME 2020) TCET Autonomy scheme with effect from A.Y. 2023-24

]	BE (Informa	ation Techn	ology)			T.E. (SEM : VI)		
(Course Name :Essence of Indian Knowledge Tradition					Course Code : MC-IT 601			
Teaching Scheme (Program Specific)					Examina	tion Scheme (Forma	tive/ Summativ	e)	
Mo	des of Teacl	ning / Learni	ng / Weight	tage		Modes of	f Continuous Assessn	nent / Evaluatio	n
Hours Per Week				eory 100)	Presentation (25)	Report (25)	Total		
Theory	Tutorial	Practical	Contact Hours	Credits	IA	ESE	AC	AC	
1			1	Non credit				25	- 25
	0	Completi	on of Practi	cal (40%) a	uation o	f Term w	ork/Report: Formativ arning Attitude (20%	•	ý
Prerequi	site: History	y, Value Edu	cation, Mo	ral Science					

Course Objective: The course aims at imparting basic principles of thought process, reasoning and inferencing with focus on sustainability as the core of Indian Traditional knowledge Systems connecting society and nature. It also focuses on Holistic life style of yogic science and wisdom important in modern society with rapid technological advancements and societal disruptions with an introduction to Indian Knowledge Systems, Indian philosophical traditions, Indian perspective of modern scientific world-view, and basic principles of Yoga and holistic health care system.

<u>Course Outcomes:</u> Upon completion of the course student will be able to:

S.No.	Course Outcomes	Cognitive levels of attainment as per Bloom's Taxonomy
1	Develop knowledge of trade and commerce in classical and medieval India.	L1, L2
2	Correlate and develop the understanding of Indian Knowledge System with modern Science.	L1, L2, L3
3	Develop the knowledge of Ancient Indian science and technology and India's contribution to the world.	L1, L2,L3
4	Know and analyse the effects of colonization on Indian culture and civilization.	L1, L2, L3,L4
5	Understand the role and position of women in traditional and modern Indian society	L1, L2
6	Develop the knowledge of Globalization and growth of India Economy since Independence.	L1, L2, L3, L4



Modul e No.	Topics	Hrs.	Cognitive levels of attainment as per Bloom's Taxonomy
1	Introduction		L1, L2
	Ancient India — Classical India – Dharma as the bedrock of Indian society – Trade and commerce in classical and medieval India and the story of Indian supremacy in the Indian ocean region;	2	
2	Basic structure of Indian Knowledge System		L1, L2,L3
	The vedas, the vedic society and the Sanatana Dharma, classical sanskrit literature – Modern Science and Indian Knowledge System -Yoga and Holistic Health care Indian Philosophy – the orthodox (Vaidika) and the heterodox (atheistic) schools; Ramayana and Mahabharata; Bhagavad Gita;	3	
3	India's contribution to the world: spirituality, philosophy and sciences		L1, L2, L3
	Saints and sages of India; Ancient Indian medicine: towards an unbiased perspective; Ancient Indian mathematics; Ancient Indian astronomy; Ancient Indian science and technology.	2	
4	Indian economy – before and after colonization:		L1, L2, L3,L4
	What attracted the rest of the world to India?; India on the eve of the arrival of European merchants; The story of colonization and the havoc it wrecked on Indian culture and civilization; Macaulay and the start of the distortion of Indian education and history; a brief survey; The emergence of modern India.	3	
5	Women in Indian society		L1, L2
	The role and position of women in Hindu civilization; Gleanings from the Vedas, Brihadarnyaka Upanishad, Saptasati Devi Mahatmyam, Ramayana, Mahabharata, Manusmriti, Kautilya'sArthasastra and Mrichchhakatikam of Sudraka; The role and position of Indian women.	3	
6	Modern India		L1, L2
	The national movement for freedom and social emancipation; Swami Vivekananda, Sri Aurobindo, Rabindranath Tagore; Understanding Mahatma Gandhi; A new nation is born as a republic – the pangs of birth and growth; India since Independence – the saga of socio-political movements; Problems facing the nation today; Globalization and Indian Economy; Bharatavarsha today and the way ahead: Regeneration of Indian National Resources.	2	
	Total Hrs.	15	

Books and References:

Sr .No.	Title	Authors	Publisher	Edition	Year
1.	Cultural Heritage of India- course material	V. Sivaramakrishnan	BharatiyaVidyaBhavan,	5th Edition,	2014

E toot	TCET	20
	DEPARTMENT OF INFORMATION TECHNOLOGY (IT) (Accredited by NBA for 3 years, 4 th Cycle Accreditation w.e.f. 1 st July 2022)	tcet
ENGINEERS	Choice Based Credit Grading System (CBCGS)	1 and 2001

2.	Glimpses of Traditional Indian Life	Bhakti Vikas Swami	Bhakti Vikas Trust	2014	2010		
3.	Knowledge traditions and practices of India	CBSE Publication	CBSE Publication				
4.	Value Education for Young Leaders	Dr. P Hari Krishna	Vashnavi Krishna Publication	2 nd Edition	2015		
5.	Open eye Meditation	Shubha Vilas Das	FinGer Print Belief	2 nd Edition	2016		
6.	Life Amazing Secrets	Gaur Gopal Das	Penguin India	1 st Edition	2018		
7.	Ethics from Epics	Govinda Das	Tulsi Publication	1 st Edition	2015		
8.	A Hand Book on PANCH KOSH	Rajesh A Kadam	Shishmahal Arts Co	1st Edition	2019		

Online References:

Sr. No.	Website Name	URL	Modules Covered
1	Glimpses of Eternal India	https://www.amrita.edu/course/glimpses-eternal- india	M1- M6



Choice Based Credit Grading Scheme with Holistic and Multidisciplinary Education (CBCGS-HME 2020) TCET Autonomy scheme with effect from A.Y. 2023-24

	B.E. (Information Technology)						. SEM: VI
	Course Name: Summer Internship					Course Code: SI-IT601	
Teaching scheme (Contact Hrs. during Semester Break/ End of Semester(Between 21st and 25th Week)AssesPresentation			ment/Evaluation Scheme				
			Presentation	Report	Non -Grant Term work based on the		
Theory	AC	Practical	Contact Hours	Credits	AC	AC	presentation and Report
-	-	-	160 *	4	-	-	50
_		undamental k	nowledge of	cal (40%) and Atte Information Techn	ology related tool	ls	
* Studen	ts may	undamental k go upto 160	nowledge of hrs. to acquir	Information Techn re maximum 4 cred	ology related tool its. Students shou	ls 1ld collectively	acquire total contact
hrs in above activities in a span of 1 year (5th and 6th Semester). Student will submit a report to earn Termwork marks in internship at the end of 6th Semester. Following activities should be considered for Summer Internship:-							
 Participation in inhouse internship at the end of 5th and 6th semester of 2 weeks each. Other activity which also will be considered are: Participation in Hackathon, Development of new Product/ 							
Innovatio	on/Tech		Internship w	Participation in IP vith Industry / Govt.			lea/ Design / ernship, Long Term

Course Objectives:

To get industry like exposure in the college laboratories by carrying out projects using subject studied till 6th semester. Also design innovative techniques / methods to develop the products.

To gain knowledge of marketing and publicizing products developed.

<u>Course Outcomes:</u> Upon completion of the course students will be able to:

Sr. No.	Course Outcomes	Cognitive levels of attainment as per Bloom's Taxonomy
1	To apply subjects knowledge in the college laboratories for carrying out projects	L1, L2,L3
2	Able to developed innovative techniques / methods to develop the products	L1, L2,L3
3	Able to do marketing and publicity of products developed	L1, L2,L3





Module No.	Topics	Cognitive levels of attainment as per Bloom's Taxonomy
	Program Specific Internship	
1	Training and certification on emerging technologies in domains offered by Department of Computer Engineering Applying classroom and laboratory knowledge to design, develop and deploy the products	L1, L2, L3
	Inter disciplinary Internship	
2	• To explore and understand issues and challenges in the other disciplines (EXTC, ELEX, MECH and CIVIL)	L1, L2, L3
	• Design, develop and deploy cost effective products using multidisciplinary approach	
	Industry Specific Internship	
3		-
	 To explore and understand issues and challenges in industry Developing solutions for industry specific problems 	L1, L2, L3
	 Design, develop and deploy products for startup and SMEs 	
	Interpersonal Internship	
4	• To develop interpersonal skills such as leadership, marketing ,publicity and corporate ethics and communication	L1, L2, L3
	To get competence in problem solving, presentation, negotiation skills	
_	Social Internship	-
5	• Identify and study different real life issues in the society	L1, L2, L3
	Identify societal problems and provide engineering solutions to solve these problems	
	Academic Internship	
	• Study report preparation, preparation of presentations, copy table book preparation, business proposal and IPR	
6	• Capture aspirations & expectations through interviews of students.	L1, L2,
	 Ways to connect research in technical institutes with industry. Taking inputs from self, local stakeholders and global stake holders which will help to develop process with comparative and competitive study. 	L3

Books and References:

Sr. No.	Title	Authors	Publisher	Edition	Year
1	The Ultimate Guide to Internships: 100 Steps to Get a Great Internship and Thrive in It (Ultimate Guides)	Eric Woodard	Allworth	Ι	2015

Online References:

Sr. No.	Website Name	URL	Modules Covered
1	https://www.letsintern.com/	https://www.letsintern.com/internships/summer-internships	M1-M6
2	https://codegnan.com	https://codegnan.com/blog/benefits-of-internships-and- importance	M1-M6
3	https://www.honorsociety.org	https://www.honorsociety.org/articles?category=internships	M1-M6



Choice Based Credit Grading Scheme with Holistic and Multidisciplinary Education (CBCGS-HME 2020) TCET Autonomy scheme with effect from A.Y. 2023-24

ESD-IT 601 rmative/ Summat sessment / Evalua	,	
	,	
	,	
essment / Evalua	tion	
	1011	
Report	Term Work	
AC		
Based on Parameters Decided by Training and Placement Cell		
50%) and Attenda	ance /	
6 6		

<u>Course Objective:</u> The course intends to make students learn various web development concepts. The main purpose of the course is to develop professional skills required for Full Stack Developer so as to meet industry expectations.

<u>Course Outcomes:</u> Upon completion of the course students will be able to:

Sr.No.	Course Outcomes	Cognitive levels of attainment as per Bloom's Taxonomy
1	Understand the basic concepts of JavaScript.	L1, L2
2	Describe various structured data representation techniques like JSON, AJAX.	L1, L2, L3
3	Implement dynamic web pages using structural frameworks like Angular.Js and React.Js	L1, L2, L3,L4
4	Understand the concept of progressive web apps.	L1, L2,L3,L4,L5
5	Apply knowledge of NoSQL databases and data modeling concepts.	L1, L2, L3,L4,L5
6	Understand the concepts of web socket programming.	L1, L2, L3, L4,L5



Module No.	Торіс	Total Hours	Cognitive levels of attainment as per Bloom's Taxonomy
1	Overview of JavaScript		
	Introduction to JavaScript: Advantages of using Java Script on client side over VBScript, Variables in Java script,Statements,Operators,Comments,Constructs,Functions,Expressions,JavaScript console, Scope, Events, Strings, String Methods, Numbers, Number Methods, Control Structures: Functions, Objects, Object Definitions, Object Properties, Object Methods, Object Prototypes, Object Oriented Programming: Method, Constructor, Inheritance, Encapsulation, Abstraction.	02	L1, L2
2	JavaScript Frameworks		
	JSON : Introduction to the JavaScript Object Notation (JSON), JSON vs XML, Need of JSON, JSON Syntax Rules, JSON Data, JSON Objects, JSON Arrays, JSON Uses, JSON Files, AJAX, Rich Internet Application using AJAX and JSON. Node.js: Introduction to Node.js, Node modules, Selectors Syntax, Developing node.js web application, Event-driven I/O server-side JavaScript.	06	L1, L2 ,L3
3	Angular.Js		
	Angular.js: Introduction, Angular 2 Architecture, Language Choices, Introduction to Components, Templates, Interpolation, and Directives, Data Bindings and Pipes, Building Nested Components Services and Dependency Injection, Retrieving Data Using HTTP, Navigation and Routing Basics, Angular Modules .Single Page Web Application using AngularJS.	04	L1, L2 ,L3,L4
4	Introduction to Progressive Web Apps		
	 Introduction to Progressive Web Apps: Concept of Progressive Web App and its need. Progressive Web Apps core building blocks, PWA vs Native Mobile Apps. Service Workers: How applications work offline using Service Workers. Web App Manifest: Installation of your Progressive Web App to device's home screen by properly configuring a Web App Manifest. 		L1, L2 ,L3,L4,L5
5	Introduction to MongoDB		
	 What Is MongoDB? Installation and Configuration, CRUD operations, MongoDB API Creating a Database, Collection and Documents Data Modelling & Schema : MongoDB Database References ,Model Tree Structures , MongoDB Analyzing Queries, MongoDB Atomic Operations , MongoDB Text Search, MongoDB Regular Expression, MongoDB Capped Collections Deployment: MongoDB Deployment and Cluster setup MongoDB GridFS Trident Spout 	04	L1, L2 ,L3,L4,L5
6	Web Socket Programming		
	WebSockets Introduction- Overview , Duplex Communication , Functionalities, Implementation. WebSockets Roles - Events and Actions, Opening Connections, Handling Errors , ,Send & Receive Msgs, Closing a Connection. JavaScript & WebSockets API - Server Working, API , JavaScript Application. WebSockets Implementation - Communicating with Server, WebSockets – Security	02	L1, L2 ,L3,L4,L5
		20	



Books and References:

Sr. No.	Title	Title Author Publisher		Edition	Year
1	Advance Internet Technology	Dr. Deven Shah	Dreamtech Publication	-	2014
2	JavaScript Step by Step	Steve Suehring	Microsoft Press US	-	2011
3	Rich Internet Application AJAX and Beyond	ation Dana Moore, Raymond Budd, Edward Benson WROX Press		-	2007
4	Node.js, Mongo DB and Angular JS web Development	Brad Dayley	Addision Wesley	-	2014
5	Building Progressive Web Apps: Bringing the Power of Native to the Browser	Tal Ater	O'Reilly Media	1 st Edition	2017

Online References:

Sr. No.			Modules Covered
1	www.w3schools.com	https://www.w3schools.com/js/js_json.asp	M1, M2
2	www.tutorialspoint.com	https://www.tutorialspoint.com	M2, M3
3	www.dzone.com https://dzone.com/articles/how-to-build-a-progressive-web-app-pwa-with-javasc		M4
4	www.tutorialspoint.com	https://www.tutorialspoint.com/mongodb/index.htm	M5
5	www.tutorialspoint.com	https://www.tutorialspoint.com/software_testing_dictionary/web _application_testing.html	M6



Choice Based Credit Grading Scheme with Holistic and Multidisciplinary Education (CBCGS-HME 2020) TCET Autonomy scheme with effect from A.Y. 2023-24

B.E. (Information Technology)				T.E. SEM:VI		
Course Name: Professional Skills VI (Cloud Technology -AWS)				Course Code: HME IT PS 601		
Teaching scheme (Holistic Student Development - HSD) (Conducted in the beginning of Semester during first 3 Weeks			Examinatio	n Scheme(Formative	e/Summative)	
Modes of Teaching/Learning/Weightage			Modes of continuous Assessment/Evaluation			
	Hours			Presentation	Report	Total
Tutorial	Practical	Contact Hours	Credits	AC	AC	TW
_	30	45	2	50	25	75
2	Course Na (Clou ing scheme Conducted i Iodes of Te	Course Name: Profess (Cloud Technologing scheme (Holistic S Conducted in the beging first 3 We Iodes of Teaching/Lear Hours Tutorial Practical	Course Name: Professional Skills (Cloud Technology -AWS) ing scheme (Holistic Student Dev Conducted in the beginning of Sen first 3 Weeks Iodes of Teaching/Learning/Weig Hours Tutorial Practical Contact Hours	Course Name: Professional Skills VI (Cloud Technology -AWS) ing scheme (Holistic Student Development - Conducted in the beginning of Semester during first 3 Weeks Iodes of Teaching/Learning/Weightage Hours Tutorial Practical Contact Hours	Course Name: Professional Skills VI (Cloud Technology -AWS) Course Name: Course	Course Name: Professional Skills VI (Cloud Technology -AWS) Course Code: HME IT I ing scheme (Holistic Student Development - Conducted in the beginning of Semester during first 3 Weeks Examination Scheme(Formative Examination Scheme(Formative Modes of continuous Assessment Hours Iodes of Teaching/Learning/Weightage Modes of continuous Assessment Presentation Hours Presentation Tutorial Practical Contact Hours Credits AC AC

AC- Activity evaluation TW – Term Work Examination

Weightage of Marks for continuous evaluation of Term work /Report : Formative(40%)Timely completion of practical(40%),Attendance Learning Attitude (20%)

Prerequisite: Internet Programming, Knowledge of any programming language

<u>Course Objective:</u> The course intends to deliver the fundamentals of cloud computing and Amazon Web Services with the knowledge of virtualization, Lambda function, creating different applications using DynamoDB, interactive serverless web applications and functions.

<u>Course Outcomes:</u> Upon completion of the course students will be able to:

Sr. No.	Course Outcomes	Cognitive levels of attainment as per Bloom's Taxonomy
1	Discuss the fundamentals of cloud computing and and various services of AWS .	L1, L2, L3 L4
2	Explain and Create an EC2 instance and EBS volume types and create an EC2 Instance.	L1, L2, L3 L4
3	Understand the usage of EBS persistent storage and Amazon storage services S3	L1, L2, L3 L4
3	To write functions with the AWS Lambda Service that respond to events and integrate other AWS Services	L1, L2, L3 L4
4	To design, build, and deploy interactive serverless web applications using Amazon API Gateway to query Amazon DynamoDB data	L1, L2, L3 L4
5	To build and run applications and services and analyze the performance	L1, L2, L3 L4,L5



TCET DEPARTMENT OF INFORMATION TECHNOLOGY (IT) (Accredited by NBA for 3 years, 4th Cycle Accreditation w.e.f. 1st July 2022) Choice Based Credit Grading System (CBCGS) Under TCET Autonomy

tce

Detailed Syllabus:

Module No.	Topics	Hrs.	Cognitive levels of attainment as per Bloom's Taxonomy
1	Virtualization & cloud computing		
	What is Cloud Computing, cloud computing service and Deployment Models, Need of Virtualization and cloud computing,Why AWS, Various cloud computing products offered by AWS	2	L1, L2, L3 ,L4
2	Elastic Compute cloud		
	Elastic Compute Cloud(EC2): Compute Basics, Instance types, EC2 instance types & Pricing Models, , Launching an AWS EC2 instance, Introduction to Elastic Block Store - EBS, EBS Snapshots, EBS Volume Types Instance Store Volumes,	3	L1, L2, L3 ,L4
3	Elastic Load Balancer & Storage Service	2	
	Introduction to Elastic Load Balancer ,Types of ELB ,autoscaling, Introduction to Simple Storage Service (S3) , Features of S3	2	L1, L2, L3 ,L4
4	Serverless Computing with AWS Lambda		
	What is serverless computing, need of Aws Lambda, working with AWS Lambda, Create API Gateway, Building our API, Link Lambda Function to API Gateway, Passing data to API gateway, Amazon Lex. AWS Lambda Customer Case Studies	3	L1, L2, L3 ,L4
5	Amazon DynamoDB	0	
	Introduction to Amazon DynamoDB, Features of DynamoDB,DynamoDB API,Creating and querying DynamoDB, Serverless Web Apps using Amazon DynamoDB.	3	L1, L2, ,L3,L4
	Access Management & Monitoring		L1, L2, L3.L4, L5
6	Understanding the IAM Policies, IAM User, IAM Policy and IAM Role, Introduction to CloudWatch, Auditing AWS environment with CloudTrail. Case study on AWS Monitoring Tool	2	
	Total Hours	15	

Practical Details:

Pract ical No.	Type of experiment	Practical/Experiment topic	Hrs	Cognitive levels of attainment as per Bloom's Taxonomy
1	Basic Experiment	Launch an EC2 Instance.	2	L1, L, L3,L4
2		Launch EC2 Instance with multiple EBS Volumes Attached	2	L1, L2, L3,L5
3	Design Experiment	Create an AWS Lambda Function	2	L1, L2, L3,L4
4		Create DynamoDb table and working with Queries	2	L1, L2, L3,L4
5	1	Create AWS Lambda and API gateway to POST form data and insert in DynamoDb table	2	L1, L2, L3,L4
6	1	Serverless Web Apps using Amazon DynamoDB	4	L1, L2, L3,L4

	TCET DEPARTMENT OF INFORMATION TECHNOLOGY (IT) (Accredited by NBA for 3 years, 4 th Cycle Accreditation w.e.f. 1 st July 2022)	tcet
ENGINEERS	Choice Based Credit Grading System (CBCGS) Under TCET Autonomy	tand. 2001

7	Advance Experiment	Creating a Simple Bot with Lex	2	L1, L2, L3,L4
8		Serverless Architectures using Amazon CloudWatch Events and Scheduled Events with AWS Lambda	4	L1, L2, L3,L4
9		Using AWS Lambda with Amazon CloudWatch and SNS to Implement a Slack Chat Bot	4	L1, L2, L3,L4
10	Miniproject	Miniproject	6	L1, L2, L3,L4,L5,L6
		Total	30	



T.E. Semester –VI Creding Scheme with Helistic S

Choice Based Credit Grading Scheme with Holistic Student Development

(CBCGS-HME 2020) Proposed Syllabus under Autonomy Scheme based on project management topic: "Introduction to 7c's of Project

Managamant"

	D.E. (Inform			Managem		TE SEM.	71	
	B.E. (Inform	nation Techr	iology)		T.E. SEM:VI			
Course Name: Project Based Learning IV				Course Code: HME-ITPBL601				
Contact Hours Per Week: 02					Credits: ()1		
Т	eaching Sch	eme (Program	n Specific)		Examinat	ion Scheme (Formativ	e/ Summativ	ve)
Mod	les of Teachi	ng / Learning	g / Weightag	ge	Modes of	Continuous Assessme	nt / Evaluatio	ion
	Hours Per Week			Theory (25)Presentations (25)Reports (25)			Total	
Theory	Tutorial	Practical	Contact	Credits	IA	(AC)	(AC)	
·			Hours		-			
-	-	2	2	1	-	25	-	25
					n- Duration	on -1.5 Hours. - 3 Hours.		
The weig	htage of mark	s for continue	ous evaluatio	on of Term	work: Forma	ative (40%), Timely con	npletion of pr	actical (
-	-	40	%), and Atte	endance / Le	earning Attit	ude (20%).	- •	
-	Triz inventi	ve principles,	<i>,</i> .		U	ude (20%). asics of Computer progr	ramming, Ger	neral

Course Objectives:

To provide opportunities for students to explore various stages of project life cycle and design a 7C's based product to address social challenge with clearly defining application for end user along with value addition to existing product .

Course Outcomes:

SN	Course Outcome	Cognitive level attainment as per revised Bloom Taxonomy
1.	Discover 7C's for project success	L1, L2, L3
2.	Identify the investment outcomes	L1, L2, L3
3.	Implement the project life cycle in stipulated time frame to develop a Product.	L1, L2, L3, L4, L5
4.	Prepared to participate in PAN India competition with innovative technical (Software /Hardware based) Product meeting the needs of users along with value addition.	L1, L2, L3, L4, L5, L6



Module	Topics	Hrs	Cognitive level
No.			attainment as per revised Bloom Taxonomy
1	7 Cs for Project Success		
	Introduction to 7Cs for Project success: Communication, Commitment, Cash, Control, Cooperation, Culture, Coaching	5	L1, L2, L3
2	Communication, Commitment, Cash		
	Conception & Initiation, to design project charter, Project Definition & Project Planning: To revisit the prototype design and identify Constraints, include a risk management plan, Human resources requirements, Project schedule and key milestones, Budget/cost estimates for final Product design.	5	L1, L2, L3
3	Control: Project to Product execution phase		
	Assemble a team, assign resources, Start executing the project management plan, Proactive control and manage project execution, Identify KPIs and set-up tracking systems, Distribute and assign tasks, Schedule status meetings, Update project schedule, modify project plans as needed.	5	L1, L2, L3, L4
4	Cooperation: Project Performance		
	Cost tracking, Quality management, Overall project performance monitoring NOISE estimation: five qualitative parameters: Needs, Opportunities, Improvements, Strengths, and Exceptions	5	L1, L2, L3
5	Culture and Coaching: Realization management phase		
	Identify the investment outcomes, define benefit measures for each outcome, Collect current benefit measure data to have a quantitative basis for decision-making, Plan the new or changed capabilities necessary to realize the benefits. The final tested design i.e. Product will be available for the stakeholder's usage and the student can create valid documentation which can further published as an innovative tool/video/etc	5	L1, L2, L3
6	Presentation and Report	_	L1, L2, L3
	I. Presentation will be a amalgamation of five modules, Case study, Brainstorming understanding, Survey and Prototype	5	
	II. Report writing in format.		
	Evaluation by faculty as per format		
	Based on Presentation and report written by students		
	Total Hours (15 hrs. conduct in class in 15-week semester +Self learning 15	30	
	hours)		



Books and References:

SN	Title	Authors	Publisher	Edition	Year
1	NASA's Journey to Project Management Excellence	Edward J. Hoffman and Matt Kohut	National Aeronautics and Space Administration,	E Book	2012
2	97 Things Every Project Manager Should Know: Collective Wisdom from the Experts	Barbee Davis	O'Reilly Media, Inc.	E book	2009
3	The Practical Guide to Project Management	Cristine Peterson	Bookboon	E book	2013



Choice Based Credit Grading Scheme with Holistic and Multidisciplinary Education (CBCGS-HME 2020) TCET Autonomy scheme with effect from A.Y. 2023-24

	B.E (Information Technology)						T.E(SEM : VI)	
Course Name: Research Based Learning II					Cour	se Code:HME-ITR	RBL601	
	Teaching scheme (Holistic Student Development - HSD) Examination Scheme (Fo (Conducted in the beginning of Semester during first 3 Weeks				me (Formative/ Sur	nmative)		
Mod	es of Teachiı	ng / Learning	g / Weighta	ge		Assessmen	t/Evaluation Schem	ne
Hours			Preser	ntation	Report	Term Work		
Theory	Tutorial	Practical	Contact Hours	Credits	А	C	AC	TW
-	-	30	30	1	25	;	25	50
			AC	C- Activity	Evaluation			
Total		f marks for of Hompletion of H					Formative (40%), 7 ide (20%).	Fimely
Prerequisite	e: Subject kno	owledge, Don	nain knowle	edge				

<u>Course Objectives:</u> This course is focused to give basic aspects of Idea generation, Competitive programming, Research and development, including research methodologies, innovation.

<u>Course Outcomes:</u> Upon completion of the course students will be able to:

S.N.	Course Outcome	Cognitive level attainment as per revised Bloom Taxonomy
1	Student will be able to create new idea for problem solving related to industry or societal issues.	L1, L2, L3,L4
2	Students will be to develop the code for given problem definition in a competitive environment.	L1, L2, L3,L4
3	Students will be to publish research paper.	L1, L2, L3,L4,15,L6
4	Student will be able to create new idea for problem solving related to industry or societal issues.	L1, L2, L3,L4,15,L6



Modul e No.	Topics	Cognitive level attainment as per revised Bloom Taxonomy
1	Idea Generation	L1, L2, L3,L4
	 I. Introduction to idea Generation: Introduction to invention and innovation, managing creativity, Techniques for generating ideas, Steps for Idea generation to implementation. Transforming Idea into project with implementation II. Brainstorming session with peers for idea generation and assessment, Experience sharing by entrepreneurs or Hackathon Winners. (Idea must be such that it should be converted into project and further into Product if possible, it can be multidisciplinary projects also) Idea competition and evaluation 	
2	Competitive Programming	L1, L2, L3,L4
	 I. Introduction to competitive programming, benefits, Tips for good programming performance, logic development (Problem Solving strategies, loops) II. Mock Evaluation/Experience sharing by good coders Coding competition and evaluation 	
3	Research Publication	L1, L2, L3,L4,15,L6
	Forming interest groups with mentors, Topic Identification, Literature Survey, and Sketching of Idea/Design of Survey, Implementation, and Analysis of Results, Identifying journal /conference for publication conference paper, Publishing of research Paper/Survey paper. Evaluation by faculty as per format .	
4	Management of Innovation and Technical Change	L1, L2, L3,L4,15,L6
	What is innovation, kinds of Innovation, Innovation as a core business process, Developing an innovation strategy, Sources of innovation, Creating new products and services Idea competition and evaluation.	

References:

Sr. No.	Title	Authors	Publisher	Edition	Year
1.	Research Methodology Methods and Techniques	C.R. Kothari	New Age International Limited,	2nd Edition	2004
2.	Entrepreneurship Development and Small Business Enterprise	Poornima M. Charantimath	Pearson Education India	5th Edition	2005
3.	Law Relating to Patents, Trade Marks, Copyright, Designs and Geographical Indications	B. L. Wadehra	Universal Law Publishing Co Ltd	Kindle	2004



Online References:

Sr. No.	Website Name	URL	Modules Covered
1.	https://www.statpac.co m	https://www.statpac.com/online-software-manual/Basic-Research-Concepts.htm	M1
2.	https://www.slideshare. net	https://www.slideshare.net/25Mksp/management-technology- innovation-change	M2
3.	https://www.eng.ufl.ed u	https://www.eng.ufl.edu/leadership/wp- content/uploads/sites/7/2015/02/Engineering-Entrepreneurship- Course-Overview.pdf	M4
4.	https://www.vesalius.e du	https://www.vesalius.edu/wp-content/uploads/2016/11/BUS213G- S15.pdf	M3